Exhibit No. 21 Senate Comments Received 6-20-2011 Page 1 of 88

# COMMENTS ABOUT BERKELEY COUNTY

Exhibit No. 21 Senate Comments Received 6-20-2011 Page 2 of 88

LAWRENCE K. GROOMS SEMATOR BERKELEY, CHARLESTON, COLLETON, AND DORCHESTER COUNTIES SEMATORIAL DISTRICT NO. 37



SENATE ADDRESS; GRESSETTE SENATE BLDG, P 0. 80X 142 COLUMBIA, SC 29202 TEL. (803) 212-8400 FAX (803) 212-8298 EMAIL.LKG88CSENATE ORC

June 17, 2011

í

#### **RE: Berkeley County communities of interest**

The Honorable Glenn F. McConnell Chairman, Senate Judiciary Committee and President *Pro Tem* The Senate of South Carolina Columbia, S.C. 29201

Dear Senator McConnell:

As a member of the South Carolina Senate representing the people of District 37, and as a lifelong resident of Berkeley County who was born Moncks Corner and now residing in Bonneau Beach, I submit the following for your consideration.

One of the most important criteria in drawing election district lines is recognizing, respecting and not dividing core communities of interest. Bonneau Beach is a part of a core grouping of precincts in Berkeley County that is the Moncks Corner community. This core grouping of precincts is Bonneau Beach, Bonneau, McBeth, Macedonia, Cordesville, Pinopolis, and Moncks Corner 1, 2, 3 and 4.

Bonneau Beach is also a part of the greater Charleston community. Bonneau Beach residents receive only greater Charlestonbased broadcast TV and radio and daily print media. Essentially all employment and commerce is based in the Charleston area. Hospitals and other health care services are also based in the Charleston area.

The people of Bonneau Beach buy groceries in Moncks Corner, fill prescriptions in Moncks Corner, buy prepared foods at Moncks Corner restaurants, have automobiles serviced and repaired in Moncks Corner shops, and purchase everyday items in stores such as Wal-Mart, also in Moncks Corner. We get local news from the weekly Moncks Corner-based newspaper. Residents of Bonneau Beach worship in Moncks Corner churches and are members of Moncks Corner-based civic and charitable organizations. The people of Bonneau Beach interact daily with our friends, family, and co-workers, many of whom reside in this core group of precincts that is the Moncks Corner community.

The South Carolina Senate plan for Senate districts recognized and respected this core community of interest and did not divide it. The ACLU plan for Senate districts recognized and respected this core community of interest and did not divide it. The South Carolina House of Representatives plan for House districts recognized this core community of interest and by and large did not unnecessarily divide it. The Mulvaney-Wilson plan submitted for Congressional districts recognized this core community of interest and did not divide it.

Please recognize and respect the core Moncks Corner community by not dividing these 10 precincts into separate election districts. Please recognize and understand that the Moncks Corner community is part of a greater Charleston community of interest and that it should be included in the same election district with other Charleston-area communities of interest that are bound together through common commerce, media, and geography.

Thank you for your consideration of this important issue. If you have any questions, please do not hesitate to contact me.

Sincerely,

Jan Diomo

Lawrence K. Grooms

Exhibit No. 21 Senate Comments Received 6-20-2011 Page 3 of 88

# COMMENTS ABOUT COLLETON COUNTY

Exhibit No. 21 Senate Comments Received 6-20-2011 Page 4 of 88

#### Senate Redistricting Mailbox

From:
Sent:
To:
Subject:

1

Ted Tucker [tedtucker@hotmail.com] Monday, June 20, 2011 12:28 PM Senate Redistricting Mailbox FW: Colleton County

Subject: Colleton County Date: Mon, 20 Jun 2011 11:30:28 -0400

As a taxpaying citizen of Colleton County I urge you to give all the people of Colleton County the right to vote for equal representation. We have had no representation for the past 10 years because of the division of the county. It doesn't matter the "race" of the representative if they do not live in Colleton County - they do not have the interest in our County that they have in the county they live in so we might as well not vote.

To vote for someone because of their race is just as racist as not voting for someone because of their race. We need to forget this race business when it comes to the welfare of our children and families as a whole. Redistricting counties based on race is just "not the right thing to do". If our representatives would only do what they do "because it is the RIGHT THING TO DO we would all benefit.

I voted for Franklin Smalls in the city election because I thought he was the right person for the job - not because of his race.

Please give us the same consideration you would give your home county.

Ruth L. Tucker 307 Churchill Rd. Walterboro, SC 29488

Exhibit No. 21 Senate Comments Received 6-20-2011 Page 5 of 88

# COMMENTS ABOUT DARLINGTON COUNTY

Exhibit No. 21 Senate Comments Received 6-20-2011 Page 6 of 88

#### **Debbie Hammond**

ł

i,

From:	Betty M. Privette [bandlprivette@earthlink.net]
Sent:	Monday, June 20, 2011 1:52 PM
To:	Debbie Hammond
Subject:	SC Senate Redistricting Hearing

Good afternoon! The tax paying voters of Darlington County worked very hard to get better representation. We want to keep this representation. We DO NOT want to be in the 6th District. One or two people should not be allowed to carve up a district for their future personal gains! Thank you for your time.

Your truly, Lincoln L. Privette, Sr. 134 Edwards Avenue Darlington, SC 29532 (843)393-8084

Exhibit No. 21 Senate Comments Received 6-20-2011 Page 7 of 88

# COMMENTS ABOUT FLORENCE COUNTY

#### **Debbie Hammond**

From:
Sent:
To:

i.

Mary Spring [Spring.Mary@doc.sc.gov] Monday, June 20, 2011 7:47 AM Debbie Hammond

Timmonsville needs to be in the new district and not "left out" of Florence County. We do NOT need to be split apart fror the rest of Florence County. Over and over this community is bandled about like a neglected and unruly foster child—we are important for the vote and the funds, but never important enough for representation.

Exhibit No. 21 Senate Comments Received 6-20-2011 Page 9 of 88

#### **Debbie Hammond**

From: Sent: To: Subject: Attachments:

ł

cathy cantey [cathycantey@att.net] Monday, June 20, 2011 12:49 AM Debbie Hammond 7th District --static--liam\_crowdsurfer\_bottom.gif

Dear Senator's:

I want to thank you all for taking your time to come to the Florence Darlington Tech for the Senate Hearings so we could voice our opinions as to why Florence County should be in the new 7th Congressional District.

My names is Cathy Cantey.I live at 2109 Sanderling Dr, Unit E. Florence, S.C. 29505. I am Precinct Chairman for Florence County Precinct 12 and a Florence County Republican Party Executive Committee Representative. I served as a delegate to the Florence County Convention and served as a delegate to the South Carolina Republican Convention. I believe Florence County should be in the new 7th Congressional District due to: Florence County needs better representation from our Congressman. He receives many letters with no responses back from him. I think our votes don't count because the 6th district was drawn as a black majority district and the votes are diluted. There are workers from Florence that travel to Myrtle Beach and the surrounding areas to work. From what I understand they can ride a bus down there if they don't have transportation, especially during the summer months. The media coverage for both Florence and Myrtle Beach are tied together. Lots of people from Florence go to Myrtle Beach to shop at the outlets and families travel there for vacations .Myrtle Beach Airport is very accessible to the Florence area. Thank you very much for allowing us to express and voice our opinions by email since some of us are unable to go to the hearings. I am humbly requesting that you all allow the new 7th district to be in Florence

Sincerely,

Cathy Cantey

Exhibit No. 21 Senate Comments Received 6-20-2011 Page 10 of 88

#### **Debble Hammond**

ţ

From:	jwstricklandsc@aol.com
Sent:	Monday June 12 2044 44 46 mil
To:	Monday, June 13, 2011 11:19 PM
Subject:	Debbie Hammond
	7th congressional district

As a voter in this state as of now 2011, I hope the persons elected know that we (the voters) no longer value the predominant political parties in South Carolinal The time for political agendas has ended. This new congressional district should be as near as possible to 40% of each party and the remaining percentage should be for Hispanic, Asian and other voters. That is the only way to make it completely fair! If it was in my power, that is how all the districts would be and let the chips fall where they may! I see major problems with both political parties now and am just sick of what I see. How and the days of true statesman or stateswoman are gone! I am sure that this message will not reach any member of the legislature, voters are not as ignorant, uneducated and tolerant as they were 10, 30, or even 50 years ago! Everyone now James Strickland Florence. SC

Exhibit No. 21 Senate Comments Received 6-20-2011 Page 11 of 88

## **Debble Hammond**

ţ

÷

From:	Yancey McGill
Sent:	Sunday, June 19, 2011 6:07 PM
To:	Debbie Hammond; '(from@senator.john.yancey.mcgill)'
Subject:	7th district

Florence and williamsburg need to be in same district because of communities of interest, north east strategic alliance, education, business, and historical growth patterns ! Medical and family history are interlocked between the two counties. Also, daily workplace.....submitted by john yancey mcgill , 508 gressette building columbia,s.c.

Exhibit No. 21 Senate Comments Received 6-20-2011 Page 12 of 88

#### **Debble Hammond**

í

i

From:	Yancey McGill
Sent:	Sunday, June 19, 2011 6:33 PM
To:	Debbie Hammond
Subject:	Florenceand williamsburg

Both counties need to be in same district because of communities of interest, nesa, education, medical, business, infrastructure, historical growth, workplace, and common economic and social daily lifestyles.....hospitals and schools are interlocked [[[[]]]] Families are connected since the 1730s in this areal[[[]]] Submitted by senator john yancey mcgill, 508 gressette, columbia, sc

Exhibit No. 21 Senate Comments Received 6-20-2011 Page 13 of 88

#### **Debble Hammond**

From: Sent: To: Subject:

1

Murray Jordan (murraysrecyclebin@gmail.com) Sunday, June 19, 2011 8:45 PM Debbie Hammond comments for Senate hearing 6-20-2011

Dear Ms Hammond, I plan to offer my comments in person on Monday at the Senate hearing on the proposed map for the 7th cngressional district. I am submittig mu comments to be entred into the record as a convience to you and the committee and in the event that I am not able to speak due to any unforseen circumstances. Murray Jordan 843-229-0379

## TALKING POINTS FOR 7<sup>TH</sup> HOUSE DISTRICT 6-20-2011

I am Murray Jordan, a life long resident of Florence South Carolina. I have known every congressman for the 6<sup>th</sup> district since and including John L. McMillan, Ed Young, John Jenrette, John Napier, Robin Tallon and Jim Clyburn. I well remember when the 6<sup>th</sup> district was the Pee Dee and the Grand Strand of northeastern South Carolina. This was a district of similar people and interest. Tobacco and

Agriculture were King. We were all represented by congressmen that lived in the area that I described and we ( were all properly represented, no matter the political party. Then came the census and insane redistricting of 1992 with the gerrymandered 6<sup>th</sup> district that stretched from practically Georgia to North Carolina and from nearly Charleston to the Governors mansion. A district that looked like a "Rorschach ink blot" made by a drunken rat and made absolutely no sense except to create a district that favored an incumbents re-election. I understand that it took 22 media buys and only an incumbent with the campaign fund raising ability of an incumbent could run effectively in the district. The net result is that we of the north eastern portion of the current 6<sup>th</sup> district have had no representation since 1993 and little in common with the rest of the current 6th district. . I know that Jim Clyburn purports to represent Florence, but it ain't so! You now have the opportunity to restore the 6<sup>th</sup> district similar to what it was before 1993 and rejoin we people of common interest. We share the same media sources; the major highways run thru the old 6<sup>th</sup> district, we share

ł

2

railroads, business and entertainment. Our cultural and intellectual interests are the same. We function now as what our proposed 7<sup>th</sup> district would encompass, but we have no common congressional representation. The new 7th district map passed by the House of Representatives will give us in Florence County and the surrounding counties representation in Congress again, after 20 years without representation. We have invested much effort in getting a map drawn that restores commonality of representation to the Pee Dee and the Grand Strand of South Carolina. I am encouraging the South Carolina senate to adopt the 7<sup>th</sup> district congressional map created by the House of Representatives without alteration.

ł

ţ

Exhibit No. 21 Senate Comments Received 6-20-2011 Page 16 of 88

## COMMENTS ABOUT GREENVILLE/ SPARTANBURG

Exhibit No. 21 Senate Comments Received 6-20-2011 Page 17 of 88



June 16, 2011

## VIA EMAIL: debbiehammond@scsenate.gov

Senate Judiciary Committee Redistricting Subcommittee Gressette Office Building Columbia, South Carolina

RE: June 20 Redistricting Subcommittee Hearing

Dear Subcommittee Members:

I am writing to urge fair treatment in the congressional redistricting process for our largest county (Greenville) and fourth largest county (Spartanburg).

Greenville County contains 68% of the population needed for a congressional district, while Spartanburg County contains 43%, so combined the two counties amount to 111% of a district.

To deal with this numbers problem, most—but not all—redistricting plans call for carving off relatively small parts of each county to make what remains fit in the 4<sup>th</sup> District. That approach is, to say the least, arbitrary. What's more, it is unfair to the Greenville-Spartanburg area, to the individual counties, and to the small contingents of each county's residents that end up outside the 4<sup>th</sup> District. Better alternatives exist to deal with the numbers problem.

## **OPTION ONE: SEPARATE DISTRICTS**

The <u>best</u> alternative would be to place Greenville and Spartanburg in completely separate districts. State Representatives Eddie Tallon and Doug Brannon have proposed a workable plan that accomplishes this objective, and I believe at least one state senator plans to offer a version of the Tallon-Brannon plan.

#### **OPTIONS TWO & THREE**

If political reality in Columbia somehow precludes completely separate districts for Greenville and Spartanburg, a couple of other viable alternatives exist that would treat Greenville and Spartanburg fairly.

Under a plan that includes Union County in the 4<sup>th</sup> District, Greenville would have 52.6% of the district's population, while the 104,000 Greenville residents assigned to the 3<sup>rd</sup> District would make Greenville the third largest county in that district (see enclosed).

William L. Mullen, Jr. Attorney at Law Post Office Box 6248 Spartanburg, SC 29304-6248

864+582+5800 864+582+1307 (Fax) attymullen@bellsouth.net

Exhibit No. 21 Senate Comments Received 6-20-2011 Page 18 of 88

## **Debble Hammond**

From: Sent: To: Subject:

i

i

Dee M [hokie11dee@aol.com] Monday, June 20, 2011 11:26 AM Debbie Hammond New House District in SC

Please position the new District in Horry County.

Mary Lee Myers North Myrtle Beach, SC

Exhibit No. 21 Senate Comments Received 6-20-2011 Page 19 of 88

## Debbie Hammond

Dowling, Patrick [pcdowling@nmb.us] Friday, June 17, 2011 1:11 PM Debbie Hammond June 20 Redistricting Subcommittee Public Hearing Comments

Dear Debbie.

i

We ask that you include the following comments in the Redistricting Subcommittee notebooks for the Senate Judiciary Committee Redistricting Subcommittee's June 20, 2011 public hearing on submissions for South Carolina's Congressional Districts:

The Mayor and City Council members of the City of North Myrtle Beach respectfully encourage the honorable members o the Senate Judiciary Committee's Redistricting Subcommittee to anchor a new House district for South Carolina in Horry County, with the coastal Carolina Forest community at its center.

Growth in the Carolina Forest community alone has gone from 3,400 residents (2000 Census) to 21,000 residents (2010 Census), and growth is projected to continue at that pace. Above average growth also continues to take place in the Horry County communities adjacent to this center.

In anchoring a new House district in coastal Horry County, interests from Georgetown to Florence, which are more similar in nature and needs than those in the Charleston area, will be much better served.

With its burgeoning tourism industry, which continues to perform at a high level despite the continuing economic downturn experienced statewide, Horry County is one of South Carolina's most significant and consistently productive economic places significant pressures on infrastructure and other necessary support systems. These needs would certainly be better understood and better addressed through anchoring a new House district in Horry County and centered within the

Sincerely,

Patrick Dowling Public Information Officer City of North Myrtle Beach <u>pcdowling@nmb.us</u> 843-280-5612 - office 843-241-7480 - cell <u>www.nmb.us</u>

Exhibit No. 21 Senate Comments Received 6-20-2011 Page 20 of 88

#### **Debble Hammond**

Billy Huggins [whuggins@wpde.com] Thursday, June 16, 2011 9:10 AM Debble Hammond The 7th Congressional District

Ms. Hammond,

ļ

ţ

Please make sure the Subcommittee members know that Horry County and Florence County are a Metropolitan Statistica Area set by the Federal Government through the FCC. That means that the two Counties are forever tied together under FCC rules and Federal guidelines as an MSA. The Federal Government clearly understands the facts that the commerce links between these two counties are unique to this area of the state and are fully dependent on each other. The Federal Government sets these standards in every television market in the country including Charleston, Columbia and Greenville/Spartanburg. This market is officially known as the Myrtle Beach / Florence DMA. Please make sure the two counties are rejoined to make the new 7th congressional District.

Sincerely, Billy Huggins President and CEO WPDE TV

Exhibit No. 21 Senate Comments Received 6-20-2011 Page 21 of 88

## Debbie Hammond

From: Sent: To: Subject:	james gunn [jimg1046@msn.com] Thursday, June 16, 2011 12:49 PM Debbie Hammond 7th Congressional District, PUT the Grand Strand & Pee Dee Di	etrict Greet
		strict first

Dear Senators:

I find it difficult to understand that you don't fully appreciate the importance of the Grand Strand and Pee Dee to the economic well-being of the state of South Carolina. The House seems to get it, but the Senate seems to discount the growing revenues with associated taxes generated by the Strand/Pee Dee, which continues to contribute larger portions of same towards the funds which supports our state's activities.

You know Horry County is the largest county in this state. It houses one of the top family beach resort's in our Country; one of the fastest growing retirement areas in our Country; tremendous growth in housing before the housing collapse, but once this industry recovers, growth in the housing and construction will kick in again; is creating state of the art medical facilities; supports a strong increase in providing agricultural products; is a golf mecca. This list is not all inclusive, but there is ample justification to support that the 7th Congressional District be located in the Grand Strand, Pee Dee area.

It is time for the Senate to recognize that along with tremendous growth in the Grand Strand, Pee Dee areas, that infrastructure needs have not kept pace. Our road systems are not capable in meeting the demands of future growth in this area. Do you want to kill the golden goose? The tourism and commercial trades will flounder unless we have someone representing and fighting for our interests in Columbia. Senators like to comment that the Senate is more deliberative. Right now, I would like to see a little more movement from your body in doing the right thing, for the citizens of the Grand Strand, Pee Dee, and ultimately, the citizens of South Carolina.

Regards, Jim Gunn Murrells Inlet, SC

ţ

Exhibit No. 21 Senate Comments Received 6-20-2011 Page 22 of 88

#### **Debble Hammond**

From:       Marc Jordan [marc@northmyrtlebeachchamber.com]         Sent:       Friday, June 17, 2011 4:36 PM         To:       Debbie Hammond         Cc:       'Dowling, Patrick'; mayorhatley@nmb.us         Subject:       Statement for Senate Judiciary Committee Redistricting Public	ic Hearing
---	------------

Please include the statement below as part of the official record for the public hearing scheduled for June 20, 2011:

R. Marc Jordan, CCE President / CEO North Myrtle Beach Chamber of Commerce 270 Hwy. 17 North North Myrtle Beach, SC 29582 Office: (843) 281-2662 Mobile: (843) 241-2108 Toll Free: (877) 332-2662 Fax: (843) 280-2930 e-mail: marc@northmyrtlebeachchamber.com



Ť

## www.Facebook.com/DestinationNorthMyrtleBeach



ww.Twitter.com/VisitNMB



Subject: Statement to Redistricting Committee

Dear Debbie:

Please include the following statement from the North Myrtle Beach Chamber of Commerce, Convention & Visitor Bureau regarding redistricting South Carolina's congressional districts as part of the Senate Judiciary Committee Redistricting

We join our Mayor, City Council, and our more than 1,100 chamber members in encouraging support to position the new House District for South Carolina in Horry County, with the fast growing Carolina Forest community at its center. Above average growth continues in Carolina Forest as well as Horry County.

A new congressional district anchored in Horry County, including the Grand Strand and its more than 14 million visitors annually and providing huge tax revenues to South Carolina, well deserves this representation.

Exhibit No. 21 Senate Comments Received 6-20-2011 Page 23 of 88

With our constantly growing visitor base, Horry County continues to experience high levels of visitor and new resident growth requiring federal representation much closer and more knowledgable of these needs.

This representation would be better served anchored in Horry County, centered within the Carolina Forest community.

Sincerely,

i

(

R. Marc Jordan, CCE President & CEO

Exhibit No. 21 Senate Comments Received 6-20-2011 Page 24 of 88

## **Debble Hammond**

í

ŧ

C.m	
From: Sent: To: Subject:	Diane Stokes [diane@stagesvideo.com] Friday, June 17, 2011 5:38 PM Debbie Hammond new seat
	liew seat

Just one look at our area and anyone can see we need more representation. Let's not let jealousy get in the way of us getting what we need in the Myrtle Beach Area. After all, our revenues benefit the rest of the state. Diane DeVaughn Stokes Stages Video productions.

Exhibit No. 21 Senate Comments Received 6-20-2011 Page 25 of 88

## Debbie Hammond

From: Sent: To: Subject:

1

Jim Eggen [jim.eggen@mbseasideresorts.com] Friday, June 17, 2011 5:47 PM Debbie Hammond Redistricting

Please accept this email as support for redistricting for the new house seat to be centered in Horry county. Horry county one of the fastest growing counties and its tourism based economy accounts for nearly 20% of the States total income.

Regards,

Jim Eggen General Manager MB Seaside Resorts

300 North Ocean Blvd. North Myrtle Beach, SC 29582 Tel: (843) 417-5521 Fax: (843) 417-5530

More than a Resort ... A Commitment.

Exhibit No. 21 Senate Comments Received 6-20-2011 Page 26 of 88

#### **Debbie Hammond**

From:	KING SHAZAAM [king@kingshazaam.com]
Sent:	Friday, June 17, 2011 11:53 PM
To:	Debbie Hammond
Subject:	New Congressional District anchored in Horry County, PLEASE!!!
	County, FLEASE!!!

We join our Mayor, City Council, and our more than 1,100 chamber members in encouraging support to position the new House District for South Carolina in Horry County, with the fast growing Carolina Forest community at its center. Above average growth continues in Carolina Forest as well as Horry County.

A new congressional district anchored in Horry County, including the Grand Strand and its more than 14 million visitors annually and providing huge tax revenues to South Carolina, well deserves this representation.

With our constantly growing visitor base, Horry County continues to experience high levels of visitor and new resident growth requiring federal representation much closer and more knowledgeable of these needs. This representation would be better served anchored in Horry County, centered within the Carolina Forest community

The KING SHAZAAM Show ELVIS Tribute and MORE - VOCAL IMITATIONS OLDIES, Sinatra/Rat Pack, THEATRE, Beach/DoWop, **Country & VARIETY** Jeff and Anne Collins, & Friends WEB SITE: WWW.KINGSHAZAAM.com email: king@KINGSHAZAAM.com (843) 424-9124 South Carolina • 704-545-1100 North Carolina

Exhibit No. 21 Senate Comments Received 6-20-2011 Page 27 of 88

## Debbie Hammond

From: Sent: To:	Walter Pigg [walter@myrtlegrand.com] Saturday, June 18, 2011 11:25 AM
Cc: Subject:	Debbie Hammond walter@myrtlegrand.com New House District for South Carolina in Horry County
Importance:	High

We join our Mayor, City Council, North Myrtle Beach Chamber of Commerce and our more than 1,100 chamber members in encouraging support to position the new House District for South Carolina in Horry County, with the fast growing Carolina Forest community at its center. Above average growth continues in Carolina Forest as well as Horry

A new congressional district anchored in Horry County, including the Grand Strand and its more than 14 million visitors annually and providing huge tax revenues to South Carolina, well deserves this representation.

With our constantly growing visitor base, Horry County continues to experience high levels of visitor and new resident growth requiring federal representation much closer and more knowledgeable of these needs.

This representation would be better served anchored in Horry County, centered within the Carolina Forest community.



Walter Pigg **Owner - General Manager Myrtle Grand Vacations** 

T: \$43.272.2700 F: 877.735.5530 E: Walley @MintleGrand.com

Web: www.MyrtleGrand.com



Exhibit No. 21 Senate Comments Received 6-20-2011 Page 28 of 88

#### **Debbie Hammond**

From:	Tropical Sun Tanning Salon [info@NorthMyrtleBeachTanning.com]
Sent:	Saturday, June 18, 2011 11:26 AM
To:	Debbie Hammond
Cc:	info@northmyrtlebeachtanning.com
Subject:	New House District for South Carolina in Horry County
importance:	High

We join our Mayor, City Council, North Myrtle Beach Chamber of Commerce and our more than 1,100 chamber members in encouraging support to position the new House District for South Carolina in Horry County, with the fast growing Carolina Forest community at its center. Above average growth continues in Carolina Forest as well as Horry County.

A new congressional district anchored in Horry County, including the Grand Strand and its more than 14 million visitors annually and providing huge tax revenues to South Carolina, well deserves this representation.

With our constantly growing visitor base, Horry County continues to experience high levels of visitor and new resident growth requiring federal representation much closer and more knowledgeable of these needs.

This representation would be better served anchored in Horry County, centered within the Carolina Forest community.

Janice Shore Tropical Sun Tanning Salon Ph: (843) 272-7866

www.NorthMyrtleBeachTanning.com

Exhibit No. 21 Senate Comments Received 6-20-2011 Page 29 of 88

#### **Debble Hammond**

ţ

Eren	
From: Sent: To: Cc: Subject:	Palmetto Beach Services [info@PalmettoBeachServices.com] Saturday, June 18, 2011 11:27 AM Debbie Hammond info@palmettobeachservices.com New House District for South Carolina in Horry County
Importance:	High

We join our Mayor, City Council, North Myrtle Beach Chamber of Commerce and our more than 1,100 chamber members in encouraging support to position the new House District for South Carolina in Horry County, with the fast growing Carolina Forest community at its center. Above average growth continues in Carolina Forest as well as Horry County.

A new congressional district anchored in Horry County, including the Grand Strand and its more than 14 million visitors annually and providing huge tax revenues to South Carolina, well deserves this representation.

With our constantly growing visitor base, Horry County continues to experience high levels of visitor and new resident growth requiring federal representation much closer and more knowledgeable of these needs.

This representation would be better served anchored in Horry County, centered within the Carolina Forest community.

Ken Drakeford Palmetto Beach Services Ph: (843) 655-1909

www.PalmettoBeachServices.com

Exhibit No. 21 Senate Comments Received 6-20-2011 Page 30 of 88

## **Debble Hammond**

ł

From:	Robert Cavanaugh [bobcavanaughnmb@gmail.com]
Sent:	Saturday, June 18, 2011 8:23 PM
To:	Debbie Hammond
Subject:	senate recommendation of congressional redistricting

Below is the statement we sent from the chamber.

Statement from the North Myrtle Beach Chamber of Commerce, Convention & Visitor Bureau regarding redistricting South Carolina's congressional districts as part of the Senate Judiciary Committee Redistricting We join our Mayor City Committee Teacher and the Senate Sena

We join our Mayor, City Council, and our more than 1,100 chamber members in encouraging support to position the new House District for South Carolina in Horry County, with the fast growing Carolina Forest community at its center. Above average growth continues in Carolina Forest as well as Horry County. A new congressional district anchored in Horry County, including the Grand Strand and its more than 14 million visitors annually and providing huge tax revenues to South Carolina, well deserves this representation. resident growth requiring federal representation much closer and more knowledgeable of these needs. This representation would be better served anchored in Horry County, centered within the Carolina Forest community.

## Bob Cavanaugh

Councilman, North Myrtle Beach, SC 843-222-7777

Exhibit No. 21 Senate Comments Received 6-20-2011 Page 31 of 88

#### Debbie Hammond

From:	Summer Leans III a
Sent:	Summer Longwith [summerlongwith@aol.com]
То:	
Subject:	Debbie Hammond
	Redistricting comment

Dear Ms Hammond,

I am only recently located to Horry County, however, that said, I am a business owner and I am very concerned with the confusion brewing with regard to redistricting. It would appear that a good portion of the revenues to South Carolina are delivered to Columbia from the Myrtle Beach and North Myrtle Beach region. As I understand it, to redistrict in the manne proposed by a Senator by the name of McConnell, it would split Horry County, thereby effectively depriving the region of appeals to Sen. McConnell; perhaps his financial concerns rest nearer to Charleston and he doesn't care about the representation of the businesses and people in the northern PeeDee region. Regardless of his intentions, to redistrict in worst proposal; very ugly and sad either way.

Regards, Summer Longwith Myrtle Beach, SC

ł.

Exhibit No. 21 Senate Comments Received 6-20-2011 Page 32 of 88

#### Debbie Hammond

E----

1

Sent: To: Subject:	Charlotte Wiltshire [wiltshic@gmail.com] Sunday, June 19, 2011 9:40 PM Debbie Hammond New Congressional SC District
--------------------------	--

My husband, James Wiltshire, and myself, Charlotte Wiltshire, want to express our concerns about the new SC Congressional District and the discussions for the redistricting process. After reading in the newspaper, it appears that some officials have strongly suggested splitting Horry County in half and put some of it in Charleston and the other half in another area north of us. No area should be split in half regardless of size or location. It is disrepectful and weakens the area. I live here and pay taxes and I expect to get proper representation. Right now, Congressman Tim Scott is trying to represent Charleston and Horry County, and as much as I like him, it is obvious his interest is strictly in the Charleston area.

Horry County should have a district of our own in that the Grand Strand and the other towns within the county, are a resort/tourist center and we bring in a large percentage of taxes for the SC. Our needs and strengths are totally different than Columbia, Charleston, Hilton Head/Beufort area. The people of this area need a person to represent us that will bring in jobs and industry. South Carolina already treats our college, Coastal Carolina University, like a step-child and does not respect it or provide the proper adequate funding to keep our tuition rates down. The Grand Strand and Charleston should never be lumped together. If you split Charleston in half there. Horry County is a tourist mecca and its needs and strengths are totally different and obvious to any one that has a brain. It should be given its own district and treated with more respect.

Exhibit No. 21 Senate Comments Received 6-20-2011 Page 33 of 88

#### **Debbie Hammond**

From: Sent: To: Subject:

ŧ

Joe Dugan [joembtp@gmail.com] Monday, June 20, 2011 8:33 AM Debbie Hammond Fwd: New Congressional District

Best regards, Joe Dugan

Myrtle Beach Tea Party, Chairman http://www.mbTeaParty.net

"We The People" deserve the new Congressional District 7 for all of Horry County.

We are the largest county east of the Mississippi, we pay a huge portion of the entire states sales tax, we had 37% population growth since the last census and we do not want to be divided.

These are the times that try men's souls. The summer soldier and the sunshine patriot will, in this crisis, shrink from the service of their country; but he that stands by it now, deserves the love and thanks of man and woman. Tyranny, like hell, is not easily conquered; yet we have this consolation with us, that the harder December 23, 1776

The Crisis - Thomas Paine

----- Forwarded message ----From: Joe Dugan <joembtp@gmail.com> Date: Wed, Jun 15, 2011 at 8:22 PM Subject: New Congressional District To: debbiehammond@senate.gov

Dear Ms. Hammond,

Would you please be so kind as to include this letter in the Subcommittee notebooks.

Thank you.

Dear Senators,

Please take the following into account when you make your decision on the new Congressional district for South Carolina.

When I attended the House Committee hearing, in Myrtle Beach, I advocated placing Horry County in the new district, for

1. Horry County had a 37% growth rate over the 10 year period from 2000 to 2010. That growth rate would probably have been >75%, had not 5 years of that decade been marked with a decline in housing and pricing after the peak in 2005.

2. You are all well aware, of the no interest/no doc. and subprime loans that were being issued in 2005. When the housing

Exhibit No. 21 Senate Comments Received 6-20-2011

bubble burst, among those first affected were loans for second homes, which hit Horry county particularly hard. Everyon

3.We will not get another chance at redistricting for another 10 years. If the housing market does recover, it is quite reasonable to assume, that the baby boom generation will sell their McMansions in the north and move to smaller homes in warmer climates, near the ocean. That has been the pattern for generations and will bring with

4. Because of it's tourism industry, Horry County pays an inordinate amount of taxes to the State coffers and is in dire need of infrastructure, such as evacuation routes, if it is to continue to provide those dollars to the state. We have all seen the natural disasters in this country, in recent years and their costs have been astronomical. However, the biggest cost we might have to pay, may be in human life, should our citizens and tourists get caught on the coast in a severe hurricane.

5. Horry County happens to be the largest county, east of the Mississippi river and yet it is also one of the poorest. It's largest cash crop, tobacco, has followed the demise of the textile industry and it now needs to be brought into the age of technology, to grow and prosper. We have special needs and with them, require a Congressman who can focus on bringing technology and jobs to this part of the state.

6. These are a few of the many special circumstances that we need an advocate in Congress, to stand up for.

7-Prior to 1990 Horry county and the Pee Dee were linked for 100 years. The Time has come to go back to that

Thank you for taking these points into consideration, in your decision making. They are by no means all inclusive but I hope you will give them some thought.

Best regards, Joe Dugan

j.

Myrtle Beach Tea Party, Chairman http://www.mbTcaParty.net

Congratulations on Roll Call Voting, Voter ID and Immigration Reform! Now we need to do away with the Budget Control Board and get a real Dept. of Administration.

These are the times that try men's souls. The summer soldier and the sunshine patriot will, in this crisis, shrink from the service of their country; but he that stands by it now, deserves the love and thanks of man and woman. Tyranny, like hell, is not easily conquered; yet we have this consolation with us, that the harder the conflict, the more glorious the triumph. December 23, 1776

The Crisis - Thomas Paine

Exhibit No. 21 Senate Comments Received 6-20-2011 Page 35 of 88

## Debble Hammond

From:       Margaret Shelley [mshell49@yahoo.com]         Sent:       Sunday, June 19, 2011 11:32 PM         To:       Debbie Hammond         Subject:       7th district should include ALL of Horry Coulding
--

As a resident of Horry County, I believe it would be in our best interest to include ALL of Horry County and Georgetown as part of the new 7th Congressional District/Pee Dee.

Thanks for listening.

Margaret R. Shelley

:

Exhibit No. 21 Senate Comments Received 6-20-2011 Page 36 of 88

#### **Debbie Hammond**

From:       Mary Paquin (mpaquin@firehousesubs.com         Sent:       Monday, June 20, 2011 7:28 AM         To:       Debbie Hammond         Subject:       redistricting South Carolina's congressional	-
---	---

We stand behind our Chamber's postion:

Statement from the North Myrtle Beach Chamber of Commerce, Convention & Visitor Bureau regarding redistricting South Carolina's congressional districts as part of the Senate Judiciary Committee Redistricting Committee's June 20,

We join our Mayor, City Council, and our more than 1,100 chamber members in encouraging support to position the new House District for South Carolina in Horry County, with the fast growing Carolina Forest community at its center. Above average growth continues in Carolina Forest as well as Horry County.

A new congressional district anchored in Horry County, including the Grand Strand and its more than 14 million visitors annually and providing huge tax revenues to South Carolina, well deserves this representation.

With our constantly growing visitor base, Horry County continues to experience high levels of visitor and new resident growth requiring federal representation much closer and more knowledgeable of these needs.

This representation would be better served anchored in Horry County, centered within the Carolina Forest community.

Mary Paquin Area Representative for Firehouse Subs

Brymar, LLC 560 Hwy 17. N North Myrtle Beach, SC 29582

(843) 685-5656 mpaquin@firehousesubs.com

www.firehousesubs.com

Exhibit No. 21 Senate Comments Received 6-20-2011 Page 37 of 88

# **Debbie Hammond**

From: Sent: To: Subject:

Tony Zack [tonyz@omnisc.net] Monday, June 20, 2011 7:47 AM Debbie Hammond Horry County

Ms. Hammond,

I join our Mayor, City Council, and our more than 1,100 chamber members in encouraging support to position the new House District for South Carolina in Horry County, with the fast growing Carolina Forest community at its center. Above average growth continues in Carolina Forest as well as Horry County.

A new congressional district anchored in Horry County, including the Grand Strand and its more than 14 million visitors annually and providing huge tax revenues to South Carolina, well deserves this representation.

With our constantly growing visitor base, Horry County continues to experience high levels of visitor and new resident growth requiring federal representation much closer and more knowledgeable of these needs.

This representation would be better served anchored in Horry County, centered within the Carolina Forest community.

Tony Zack Mister Sparky of Myrtle Beach 1709 Pocono St Conway, SC 29526 Cell 843-457-4219 Office 843-347-9974

Blog: http://bestmvrtlebeachelectrician.com

"Always do the right thing, the real cost is your character."

Exhibit No. 21 Senate Comments Received 6-20-2011 Page 38 of 88

June 20, 2011

Debbie Hammond Senate Judiciary Committee Administrative Manager Sub-Committee on Redistricting Post Office Box 142 Columbia, South Carolina 29202

Dear Debbie,

I had the great honor to speak on this topic several times with the Redistricting Sub-committee of the South Carolina House of Representatives over the past few months. I was not able to attend a Senate sub-committee public comment meeting because of my travel commitments. Many of us cannot go to Columbia to participate in these meetings. I have other commitments which prevent me from attending the June 20 hearing. I want to share with you the importance of assigning the new 7<sup>th</sup> Congressional District to the northeast part of our state.

I have included links to (and attached copies of the excerpts incase the links are gone) a couple of News articles related to Horry County average weekly wage for 2009. The base wage did not increase in 2010, in fact, I believe it went down a little as many people were laid off in 2010. Horry County is the largest county in the United States east of the Mississippi and has the fifth largest population in South Carolina. The next two counties in the US with the second and third lowest wages are in Texas. Sun News <a href="http://www.thesunnews.com/2010/10/19/1762055/horry-http://www.thesunnews.com/2010/10/19/1762055/horry-http://www.thestate.com/2010/10/19/176205/horry-http://www.thestate.com/2010/10/19/176205/hory

http://www.thestate.com/2010/10/23/1525831/horry-county-last-in-wages-again.html; and the US Bureau of Labor Statistics http://www.bls.gov/ro4/qcewsc.pdf.

To improve Horry County wages to a living wage requires diversifying our business base to include light manufacturing jobs, high tech jobs, distribution jobs, transportation jobs and much more. The only way we can do that is to have a major highway such as 173 come to the Grand Strand. To get the highway, we have been relying on a few people in significant leadership positions who also have other priorities in other parts of the state. We need a broader curriculum at the local University and Technical College in our area. To broaden the educational opportunities and the higher skilled jobs requires a broader employer base in higher technology products. We can't draw these types of employers because we don't have the infrastructure (highways and rail) to allow them to move their products at economical rates

This presents a catch-22 for our local government officials. If we are granted the opportunity of a new Congressional District encompassing the old District 6 of many years ago, then the northeastern part of the state can grow significantly over the next 10 years. We can become an economic force within the state if given a chance. If the new Congressional district is drawn in another part of the state, Horry County will be relegated to low wages and lost opportunities for the next 10 years.

Horry County, as the fifth largest county in South Carolina in population, is the most deserving area for more legislative support, both in South Carolina and in the US Congress.

Many retirees are looking at relocating to the Grand Strand. It is a wonderful area with a moderate climate and great quality of life. Many retirees also bring new businesses and jobs with them. Again, they look at transportation options as well as a trained workforce. Awarding the Horry County region the new Congressional district brings a cascading effect of transportation, education, jobs, higher wages, etc.

I would think that the legislature would want to do everything possible to position South Carolina as a premier state. If we retain the title of the lowest of one of the bottom 10 counties with the lowest average wage, you effectively drive new businesses away from this area. I urge you to give priority to the northeastern part of the state.

I also urge both the House and Senate to agree on a new district. If the Senate refuses to give very serious consideration to the House plan (H3992). If both houses cannot agree on a new district and the US Department of Justice defines the new district as happened ten years ago, then I have no other option than to believe that our Senators are abdicating their responsibility to the citizens of this state. I believe the House has acted in good faith, will the Senate?

Thank you for giving us the opportunity to share our thoughts.

Sincerely,

Chuck Collins President, Ocean Drive 1 Precinct 511 1<sup>st</sup> Ave S North Myrtle Beach, SC 29582 843-427-4176 Fuesday, Oct. 19, 2010

į

# Horry County ranks worst for wages fifth quarter in a row

# By Jake Spring - jspring@thesunnews.com

Horry County ranked last for wages among the largest U.S. countles for the first quarter of 2010, continuing a more than yearlong streak at the bottom of the list, according to a U.S. Bureau of Labor Statistics report released this

The average weekly wage in the county was \$519. The next three lowest paying counties were all in Texas: Cameron County at \$531, Hidalgo County at \$540 and Webb County at \$561. The report ranks only the largest 326 counties in

Horry County has had the lowest weekly wage since first quarter 2009 with today's report ranking it last for the fifth

In South Carolina, Columbia-area jobs were the best paying with Richland County averaging \$774 a week, followed by Spartanburg County at \$748, Charleston County at \$737, Greenville County at \$732 and Lexington County at

Horry County weekly wages decreased 1.5 percent in the first three months of 2010 compared to the same period

Read more: http://www.thesunnewe.com/2010/10/19/1762055/horry-county-ranks-worst-for-weges.html/liczz1lykRiBus

Exhibit No. 21 Senate Comments Received 6-20-2011 Page 41 of 88

Business

į

Fieldar in an anna

# Horry County last in wages again

From Staff and Wire Reports

Horry County again ranked last for wages among the largest U.S. counties for the first quarter of 2010.

But Lexington County, which typically has the state's lowest jobless rate, also has one of the nation's lowest average weekly wages, according to U.S. Bureau of Labor Statistics data released this week.

Horry County's average weekly wage in the first three months of the year was \$519.

Course		a che year was \$519.		
County	Average weekly wage – 1st quarter 2010	Year ago change		
Richland	\$774			
Spartanburg	\$748	-1.8%		
Charleston		1%		
	\$737	<b>7%</b>		
Greenville	\$732			
Lexington	\$624	No change		
		8%		
Horry	\$519	-1.5%		
U.S.	\$889			
		.8%		

SOURCE: U.S. Bureau of Labor Statistics

The home of Myrtle Beach has posted the lowest average weekly wage for five consecutive quarters dating back to early 2009.

The nation's next three lowest paying counties were all in Texas: Cameron County at \$531, Hidalgo County at \$540 and Webb County at \$561.

Exhibit No. 21 Senate Comments Received 6-20-2011 Page 42 of 88

In South Carolina, Columbia-area jobs were the best paying with Richland County averaging

Neighboring Lexington County, however, averaged \$624 --- ranking it 314th out of the 327 large U.S. counties surveyed.

The U.S. average weekly was \$889 in the first quarter. The average among S.C. counties surveyed was \$689.

While first-quarter wages eked a small gain nationwide over a year earlier, they fell in five

Staff writer Andrew Shain and The (Myrtle Beach) Sun News contributed



(

Get The State newspaper delivered to your home. Click here to subscribe.

Read more: http://www.thestate.com/2010/10/23/1525831/horry-county-last-in-wages-again.html#bzz11ylmcvqV

Exhibit No. 21 Senate Comments Received 6-20-2011 Page 43 of 88



# NEWS RELEASE



# SOUTHEAST INFORMATION OFFICE Atlanta, Ga.

# For release: Wednesday, April 13, 2011

Technical Information: (404) 893-4222 • BLSInfoAtlanta@BLS.GOV • www.bls.gov/ro4 Media Contact: (404) 893-4220

# COUNTY EMPLOYMENT AND WAGES IN SOUTH CAROLINA - THIRD QUARTER 2010

Employment rose in two of the six large counties in South Carolina from September 2009 to September 2010, the U.S. Bureau of Labor Statistics reported today. (Large counties are defined as those with employment of 75,000 or more as measured by 2009 annual average employment.) Regional Commissioner Janet S. Rankin noted that employment in Greenville and Charleston Counties increased by 1.8 and 1.6 percent, respectively. The other four large counties had employment declines in the 1.3 to 0.4 percent range. (See table 1.)

Nationally, employment edged up 0.2 percent during the 12-month period, as 162 of the 326 largest U.S. counties gained jobs. Elkhart County, Ind., posted the largest percentage increase with a gain of 6.8 percent over the year. Sacramento County, Calif., experienced the largest over-the-year percentage decrease in employment with a loss of 3.7 percent.

Among the six large counties in South Carolina, employment was highest in Greenville County (224,800) in September 2010. Two other counties—Charleston and Richland—had employment levels exceeding 200,000. All together, South Carolina's large counties accounted for 53.5 percent of total employment within the State. Nationwide, the 326 largest counties made up 70.6 percent of total U.S. employment, which stood at 128.4 million in September 2010.

The average weekly wage in Lexington County rose 4.0 percent from the third quarter of 2009 to the third quarter of 2010, the largest increase among South Carolina's six large counties. Greenville County had the second-highest rate at 3.8 percent. Richland County had the highest average weekly wage among the State's largest counties at \$785, followed by Charleston County at \$768. (See table 1.) Nationally, the average weekly wage advanced 3.4 percent over the year to \$870 in the third quarter of 2010.

Employment and wage levels (but not over-the-year changes) are also available for the 40 counties in South Carolina with employment below 75,000. (See table 2.)

Exhibit No. 21 Senate Comments Received 6-20-2011 Page 44 of 88

# Large county wage changes

i,

Three large counties in South Carolina recorded above-average wage growth from the third quarter of 2009 to the third quarter of 2010 with wage gains in the 4.0 to 3.6 percent range. Lexington County's 4.0-percent wage growth ranked 83<sup>rd</sup> among the 326 largest counties in the nation. The remaining three large counties recorded wage advances in the 3.2 to 1.5 percent range, all below the national increase of 3.4 percent. Horry County's 1.5-percent wage growth ranked 275<sup>th</sup> in the nation. (See table 1.)

Nationwide, 319 of the 326 largest counties experienced growth in average weekly wages. Rock Island, Ill., ranked first with an increase of 12.2 percent from the third quarter of 2009. Benton, Ark., had the second largest increase (10.4 percent), followed by the counties of Santa Clara, Calif. (10.1 percent), Anoka, Minn. (8.9 percent), and Butler, Pa. (8.8 percent).

Of the 326 largest counties, only Sacramento, Calif., experienced an average weekly wage decline with a loss of 2.2 percent over the year. Orleans, La., had the smallest overall increase (0.1 percent), followed by San Luis Obispo, Calif., Prince George's, Md., and Marion, Ore. (0.3 percent each).

# Large county average weekly wages

Richland County's average weekly wage of \$785 placed in the middle third of the national ranking at 190<sup>th</sup>. Average weekly wages in South Carolina's five other large counties placed in the bottom third of the national ranking. Horry County (\$541) had the lowest average weekly wage among the 326 large

Nationally, average weekly wages were higher than average in 110 of the 326 largest counties. Santa Clara, Calif., recorded the highest average weekly wage at \$1,662, followed by New York, N.Y. (\$1,572). Rounding out the top five were Arlington, Va. (\$1,505), Washington, D.C. (\$1,471), and Fairfax, Va. (\$1,374); these three counties are all part of the Washington, D.C. metropolitan area.

There were 212 large counties with an average weekly wage below the U.S. average in the third quarter of 2010. As noted, Horry County reported the lowest average weekly wage in the nation, followed by the counties of Cameron, Texas (\$560), Hidalgo, Texas (\$575), Webb, Texas (\$595), and Yakima,

# Average weekly wages in South Carolina's smaller counties

Of the 40 counties in South Carolina with employment below 75,000, only Aiken (\$876) had an average weekly wage higher than the national average of \$870. Dillon reported the lowest weekly wage among the smaller counties, averaging \$510 in the third quarter of 2010, followed by Bamberg County (\$528)

When all 46 counties in South Carolina were considered, 13 reported average weekly wages under \$600, 23 reported wages from \$600 to \$699, 8 had wages from \$700 to \$799, and 2 had wages above \$800.

Exhibit No. 21 Senate Comments Received 6-20-2011 Page 45 of 88

# Additional statistics and other information

Quarterly data for states have been included in this release in table 3. For additional information about quarterly employment and wages data, please read the Technical Note or visit the QCEW Web site at <u>www.bls.gov/cew/</u>.

An annual bulletin, *Employment and Wages*, features comprehensive information by detailed industry on establishments, employment, and wages for the nation and all states. The 2009 edition of this bulletin contains selected data produced by the Business Employment Dynamics (BED) on job gains and losses, as well as selected data from the first quarter 2010 version of the national news release. This web-only publication has replaced the annual print bulletin, *Employment and Wages Annual Averages*. The March 2010 issue of this annual bulletin was the final one to be issued on paper. Tables and additional content from the 2009 Employment and Wages Annual Bulletin are now available online at www.bls.gov/cew/cewbultn09.htm.

Information in this release will be made available to sensory impaired individuals upon request. Voice phone: 202-691-5200; TDD message referral phone number: 1-800-877-8339.

For personal assistance or further information on the Quarterly Census of Employment and Wages Program, as well as other Bureau programs, contact the Southeast Information Office in Atlanta at 404-893-4222.

## **Technical Note**

Average weekly wage data by county are compiled under the Quarterly Census of Employment and Wages (QCEW) program, also known as the ES-202 program. The data are derived from summaries of employment and total pay of workers covered by state and federal unemployment insurance (UI) l28.4 million full- and part-time workers. The average weekly wage values are calculated by dividing quarterly total wages by the average of the three monthly employment levels of those covered by UI programs. The result is then divided by 13, the number of weeks in a quarter. It is to be noted, therefore, employment by industry, occupation, and such other factors as hours of work. Thus, wages may vary Data for all states, Metropolitan Statistical Areas (MSAs), counties, and the nation are available on the BLS Web site at <u>www.bls.gov/cew/</u>; however, data in QCEW press releases have been revised and may

QCEW data are not designed as a time series. QCEW data are simply the sums of individual establishment records reflecting the number of establishments that exist in a county or industry at a point in time. Establishments can move in or out of a county or industry for a number of reasons—some reflecting economic events, others reflecting administrative changes.

The preliminary QCEW data presented in this release may differ from data released by the individual states as well as from the data presented on the BLS Web site. These potential differences result from the states' continuing receipt, review and editing of UI data over time. On the other hand, differences between data in this release and the data found on the BLS Web site are the result of adjustments made to improve over-the-year comparisons. Specifically, these adjustments account for administrative (noneconomic) changes such as a correction to a previously reported location or industry classification.

Exhibit No. 21 Senate Comments Received 6-20-2011 Page 46 of 88

i

ĵ,

A djusting for these administrative changes allows users to more accurately assess changes of an economic nature (such as a firm moving from one county to another or changing its primary economic activity) over a 12-month period. Currently, adjusted data are available only from BLS press releases.

A == - =	September	Employment September Percent Nationed		Average Weekty Wage (3)			
Area United States (6)	September 2010 (thousands)	change,	National ranking by percent change (5)	Average weekly wage	National ranking by	Percent change, third quarter	National ranking by percent
South Carolina Charleston, S.C. Greenville, S.C. Horry, S.C. Lexington, S.C. Richland, S.C. Spartanburg, S.C.	128,440,4 1,763,7 204.8 224.8 108.9 92.4 201.6 110.6	0.2 0.5 1.8 1.8 -1.0 -1.3 -0.6 -0.4	 33 28 258 276 219 203	\$870 714 768 758 541 670 785 748	43 222 236 326 309 190	2009-10 (4) 3.4 3.9 3.2 3.8 1.5 4.0 2.1	change (5) 17 146 97 275 83 233
<ol> <li>Includes workers covered by Une</li> <li>Data are preliminary.</li> <li>Average weekly wages were calc</li> </ol>	imployment insurance (i	JI) and Unemploy	ment Compensat	ion for Feder	N Employees (	3.6 UCFE) programs.	118

# Table 1. Covered (1) employment and wages in the United States and the 6 largest counties in South Carolina, third quarter 2010 (2)

-

(3) Average weekly wages were calculated using unrounded data.

(4) Percent changes were computed from quarterly employment and pay data adjusted for noneconomic county reclassifications. (5) Ranking does not include the county of San Juan, Puerto Rico.

(6) Totals for the United States do not include data for Puerto Rico or the Virgin Islands.

Area	Employment	Average		T	
United States (4)	September 2010	weekly wage (3)	Area	Employment September 2010	Average weekly
Cidida (4)	128,440,355	\$870	Georgeta		wage (3)
South Carolina			Georgetown Greenville	22,720	\$641
Courr Carolina	1,763,713	714	-	224,779	758
Abbeville			Greenwood Hamotoo	27,36 <b>8</b>	657
Aiken	5,545	567	Hampton	4,807	631
	57,305	876	Horry	108,920	541
Allendaie	2,988	759	Jasper Korshaw	7,208	607
Anderson	55,415	644	Kershaw	15,560	662
Bamberg	4,608	528	Lancaster	15,688	662
Barnwell	5,727	549	Laurens	16,774	630
Beaufort	56,612	609	Lee	3,502	5 <b>93</b>
Berkeley	35,824	791	Lexington	92,377	670
Calhoun	3,823	719	McCormick	1,638	5 <b>62</b>
Charleston	204,753	768	Marion	6, <b>988</b>	560
Cherokee	17,385	626	Mariboro	6,609	649
Chester	7,713	668	Newberry	13,148	609
Chesterfield	12,869	619	Oconee	21,515	755
Clarendon	7,051	532	Orangeburg	29,662	620
Colleton	10,281	544	Pickens	34,280	63 <b>9</b>
Darlington	18,098	699	Richland	201,625	785
Dillon	8,874	510	Saluda	4,515	553
Dorchester	28,084	612	Spartanburg	110,630	553 748
Edgefield	5,945	582	Sumter	34,714	748 614
Fairfield	6,326	582 806	Union	5,949	
Florence	58 885	0.00	Williamsburg	0.204	5 <b>67</b>
1) Includes workers of	Overad by Une	658	York	73,120	603 607
deral Employees (LIC	EE) and by Unemploy	ment Insurar	ice (UI) and Linemain-		697

# Table 2. Covered (1) employment and wages in the United States and all countles in South Carolina, third quarter 2010(2)

ered by Unemployment Insurance (UI) and Unemployment Compensation for Federal Employees (UCFE) programs.

(2) Data are preliminary.

i

1

(3) Average weekly wages were calculated using unrounded data.

(4) Totals for the United States do not include data for Puerto Rico or the Virgin Islands.

Exhibit No. 21 Senate Comments Received 6-20-2011 Page 49 of 88

Table 3. Covered (1) empl	oyment and wages by state, third quarter 2010 (2)
1	Employment for and quarter 2010 (2)

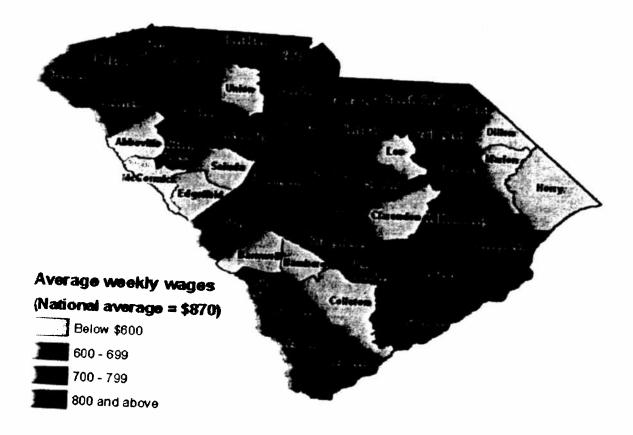
	Er	nployment	amu c	, third quarter 2010 (2)				
State	Septembe	September Percent change,		Average weekberring (a)				
	2010	Septembe	ige, Avera	ge Nationa				
I Imite I m	(thousands	2009-10		ly ranking		ge, National rankir		
United States (4)	128,440.4		wage	by level	2009-10			
Alabama	1,813.9	0.2	\$87	70 -	3.4	percent chang		
Alaska	333.5		77	4 30	1			
Arizona	2,342.3	1.3	92	1 50	4.0	13		
Arkansas	1,147.0	-0.5	82		4.4	5		
California	14,469.7	0.0	68	- 41	2.6	43		
Colorado	2,183.8	-0.5	98		3.8	20		
Connecticut	1,611.9	0.2	89	- 1 0	3.3	29		
Delaware	404.7	0.0	1,06	9 2	2.5	45		
District of Columbia	693.8	0.8	90:	· · · · · · · · · · · · · · · · · · ·	4.3	6		
Florida	7,045.3	2.0	1.471	14	2.4	46		
Georgia	3,749.9	0.0	780		1.2	50		
Hawaii	L	-0.1	823	· 1 20	2.8	36		
Idaho	585.6	-0.1	804		2.7	40		
lilinois	616.8 5,5 <b>39.5</b>	-1.1	667	1 43	2.2	47		
Indiana	2,736.7	0.0	916	40	3.1	31		
lowa		0.8	742	1 11	4.0	13		
Kansas	1,439.8 1,296.1	-0.5	719	36 42	3.9	17		
Kentucky	1,728.3	-1.0	731	38	3. <b>6</b>	24		
Louisiana	1,834.8	0.8	729	39	3.5	27		
Maine	589,4	0.0	790	27	3.3	29		
Maryland	2,469.7	-0.6	714	43	3.9	17		
Massachusetts	3,169.8	0.5	966	7	3.6	24		
Michigan	3,825.9	0.8	1,069	2	2.7	40		
Minnesota	2,574.3	0.9	840	18	4.5	4		
Mississippi	1,077.4	0.4	875	15	3.8	20		
Missouri	2,598.8	0.0	653	50	4.7	3		
Montana	428.7	-0.5	764	32	2.8	36		
Nebraska	899.8	0.0	647	51	2.7	40		
Nevada	1,106.8	-0.2	708	45	1.6	49		
New Hampshire	608.9	-1.7	815	22	2.8	36		
New Jersey	3,759.0	0.1	854	17	1.2	50		
New Mexico	785.9	-0.4	1,024	5	2.9	34		
New York	8,364.2	-1.0	745	35	2.8	3 <b>6</b>		
North Carolina	3,806.2	0.5	1,057	4	2.9	34		
North Dakota Ohio	368.1	-0.3	768	31	4.3	6		
Oklahoma	4,942.1	3.0	726	40	3.1	31		
Oregon	1,487.5	0.3	791	25	6.8	1		
Pennsylvania	1,620.5	-0.2	726	40	3.4	28		
Rhode Island	5,500.9	0.3 0.9	791	25	4.0 3.1	13		
South Carolina	456.0	0.9	860	16	3.1 4.1	31		
South Dakota	1,763.7	0.8	826	19	4.1	12		
Tennessee	393.7	0.5	714	43	4.2	11		
Texas	2,578.3	0.8	660	49	4.3	17		
Utah	10,204.5	1.5	777	29	4.3	6		
Vermont	1,160.6	0.5	876	14	3.7	6		
Virginia	294.3	0.5	740	37	2.2	23		
Nashington	3,544.1	0.4	752	33	2.6	47		
Vest Virginia	2,855.7	-0.3	930	9	3.8	43		
Visconsin	699.4	1.1	953	8	4.0	20		
Vyoming	2,657.7	0.5	702	46	4.3	13		
verto Rico	278.9	0.0	752	33	3.6	6		
rigin Islande	910.0	-27	793	24	40	24		
Includes workers covered by Ur ograms. Data are prešminary.	43.5	2.3	502	(5)	1.6	2		
Covered by Ur	employment logures		/ 34	(5)	42	(5)		
grams,		• (Uf) and Hower - •			4.3 1	(5)		

(3) Average weekly wages were calculated using unrounded data.

(4) Totals for the United States do not include data for Puerto Rico or the Virgin Islands.

Exhibit No. 21 Senate Comments Received 6-20-2011 Page 50 of 88

# Chart 1. Average weekly wages in South Carolina, third quarter 2010



- 8 -

Exhibit No. 21 Senate Comments Received 6-20-2011 Page 51 of 88

# Debbie Hammond

· .

From:	JMC1602@aol.com
Sent:	Monday, June 20, 2011 8:17 AM
To:	Debbie Hammond
Subject:	representation
	i chi eseritation

Debbie, Please count my opinion regarding the new congressional seat being created in the midst of Horry County as "for". We bring growthand money and need this seat. Janice Caruso, 843-272-2506

Exhibit No. 21 Senate Comments Received 6-20-2011 Page 52 of 88

# **Debble Hammond**

1

From:	Cornelia [tshoupe@sc.rr.com]
Sent:	Monday, June 20, 2011 10:47 AM
To:	Debbie Hammond
Subject:	District 7
•	

We are grassroots conservatives and we need our own congressional district to represent our interest in US Concress. Horry County and the Grand Srand are the fastest growing areas in the State. We want Congressional District 7 to represent the Grand Strand and Pee Dee region. Cornelia Shoupe N.Myrtle Beach, S.C. 29582

Exhibit No. 21 Senate Comments Received 6-20-2011 Page 53 of 88

# Debbie Hammond

From:	rodger puckett [rodgerpuckett@gmail.com]
Sent:	Monday, June 20, 2011 10:57 AM
To:	Debbie Hammond
Cc:	Janice Caruso; connect@northmyrtlebeachchamber.com
Subject:	New House Seat for Horry County 50
Subject:	New House Seat for Horry County, SC

To: Debbie Hammond, SC Senate

Re: New House Seat for Horry County, SC

One need only consider the total tax revenues generated by a single SC region or county similar in populationsize and currently without a single representative to draw the appropriate conclusion as to where this new seat should be assigned. If there is a single county in SC without a single representative that generates more tax revenue than Horry County, by all means, consider that county for the new seat justified by the 2010 Census. BTW, what county would that be?

1

Respectfully, R.Puckett Horry County, SC

--гр

ţ

Exhibit No. 21 Senate Comments Received 6-20-2011 Page 54 of 88

# **Debbie Hammond**

Jennifer Walters [jennifer@littleriverchamber.org] Monday, June 20, 2011 12:36 PM Debbie Hammond South Carolina Congressional Districts

Statement from the Little River Chamber of Commerce & Visitors Center regarding redistricting South Carolina's congressional districts as part of the Senate Judiciary Committee Redistricting Committee's June 20, 2011 public

We join the Little River community and our chamber members in encouraging support to position the new House Distric for South Carolina in Horry County, with the fast growing Carolina Forest community at its center. Above average

A new congressional district anchored in Horry County, including the Grand Strand and its more than 14 million visitors annually and providing huge tax revenues to South Carolina, well deserves this representation.

With our constantly growing visitor base, Horry County continues to experience high levels of visitor and new resident growth requiring federal representation much closer and more knowledgeable of these needs.

This representation would be better served anchored in Horry County, centered within the Carolina Forest community.

-

Ę

**Jennifer Walters** Executive Director Little River Chamber of Commerce & Visitors Center 1180 Hwy 17N, Ste. 1 POB 400 Little River, SC 29566 843.249.6604 843.249.9788 (fax) www.littleriverchamber.org

Exhibit No. 21 Senate Comments Received 6-20-2011 Page 55 of 88

# **COMMENTS -MISCELANEOUS**

(

ţ

Exhibit No. 21 Senate Comments Received 6-20-2011 Page 56 of 88

# Debble Hammond

(	(	From: Sent:	WALLDA21@aol.com
	•	To:	
		Subject:	Debbie Hammond Re: NO
		We do not women to t	
		Dianne Wall	e district we have and we do not want to be in Jim Clyburn's district. Period!!!!
		In a message dated 6/20/20	11 10:00 50 set
	1	Departer the tree of the tree	11 10:09:56 A.M. Eastern Daylight Time, <u>Debbiel Hammond@scsenate.gov</u> writes:
		cear ms. Wall,	writes:
	I	I received your e-mail has	
		be more specific? We would	eed to know the subject matter of your e-mail. If it is about redistricting, could you I like to include your comments in the members' notebooks for topichy and you
		nearing, but need to better i	eed to know the subject matter of your e-mail. If it is about redistricting, could you d like to include your comments in the members' notebooks for tonight's public understand your concerns.
			Gree Pabric
	1	'hanks,	
		hall to a	
ļ	U	ebbie Hammond	
1			
	Fr Se	om: WALLDA21@aol.com [n nt: Monday, June 20, 2011	ailto:WALLDA21@ad com
	10	Debble Hammond	9:54 AM
	50	bject: NO	
Т	hi	is not acceptable and	
	i	Mana Maria and We wi	ill fight for this not happening.
		nne Wall	
Br	ok	ier -	
84	3-	383-6765 office	
1 04	J-,	383-6773 fax 361-2520 cell	

Alan D. Clemmons

District No. 107 - Horry County 610 18th Avenue North Myrtle Beach, SC 29577

# **Committees:**

t

Judiciary, 2nd Vice Chairman Special Laws Sub-Committee Exhibit No. 21 Senate Comments Received 6-20-2011 #72age 57 of 88



320-A Blatt Building Columbia, SC 29211 Tel. (803) 734-2969 clemmonsa@scstatehouse

Freshman Caucus, Chairr

S.C. I-73 Assn., Chairman

# House of Representatibes

State of South Carolina

venctor McConnell, 6-20-11 attached is background and historical information for consideration in the Sencte reclistrictions process challed in conquertional matrices data to establish in historical precedence for re-creation of a the Lielongressioned Sustrict, an incyclopadic overnient of the countries of the Predec region, and information on the sconomic devilopment agency, the North Eastern Strategic alliance (MESA), theat serves the Pic Del areas

# Pee Dee

Į

From Wikipedia, the free encyclopedia

The Pee Dee region of South Carolina is the northeastern corner of the state. It is the area of the lower watershed of the Pee Dee River, named after the Pee Dee Native American tribe. Its center is Florence, however the Grand Strand, which includes the beaches running from the North Carolina state line to the

On the coast, the area is predominantly involved in tourism and resorts with beaches, amusement parks, shopping, fishing, and golf. The area has become a major retirement center in the United States, in part because of its low cost of living and its many golf courses. Inland is a belt featuring rivers, marshes, carolina bays and sandy rises where forestry is predominant, with pine plantations and baldcypress

Further inland, on higher ground, but still of only slight relief, is an agricultural belt of tobacco, cotton, soybeans and produce.

Florence, originally founded as a railroad center is a small, but growing center of production of pharmaceuticals, and other light industry. It is also known as a center of medical and dental care. The Pee Dee Region also produces paper, steel, and recreational vehicles.

# Contents

- 1 Counties
- 2 Cities
- 3 Primary Cities
- 4 Cities with at least a population of 5,000 4.1 Higher Education
- 5 4 year colleges
- 6 2 year or Specialized Colleges
- 7 Media
- 8 See also

# Counties

- Chesterfield County
- Darlington County
- Dillon County
- Florence County
- Georgetown County
- Horry County
- Marion County
- Marlboro County
- Williamsburg County

# Cities

ŧ

(

Exhibit No. 21 Senate Comments Received 6-20-2011 Page 2 of 2 Page 59 of 88

# **Primary Cities**

(population figures is from 2008 estimates)

- Florence- 31,570
- Myrtle Beach- 30,596

# Cities with at least a population of 5,000

- Bennettsville- 9,425
- Cheraw- 9,069
- Conway- 15,584
- Darlington- 6,720
- Dillon- 6,316
- Georgetown- 8,950
- Hartsville- 7,556
- Lake City- 6,478
- Marion- 7,042
- North Myrtle Beach- 15,516

# **Higher Education**

# 4 year colleges

- Coastal Carolina University- Conway
- Coker College- Hartsville
- Francis Marion University- Florence

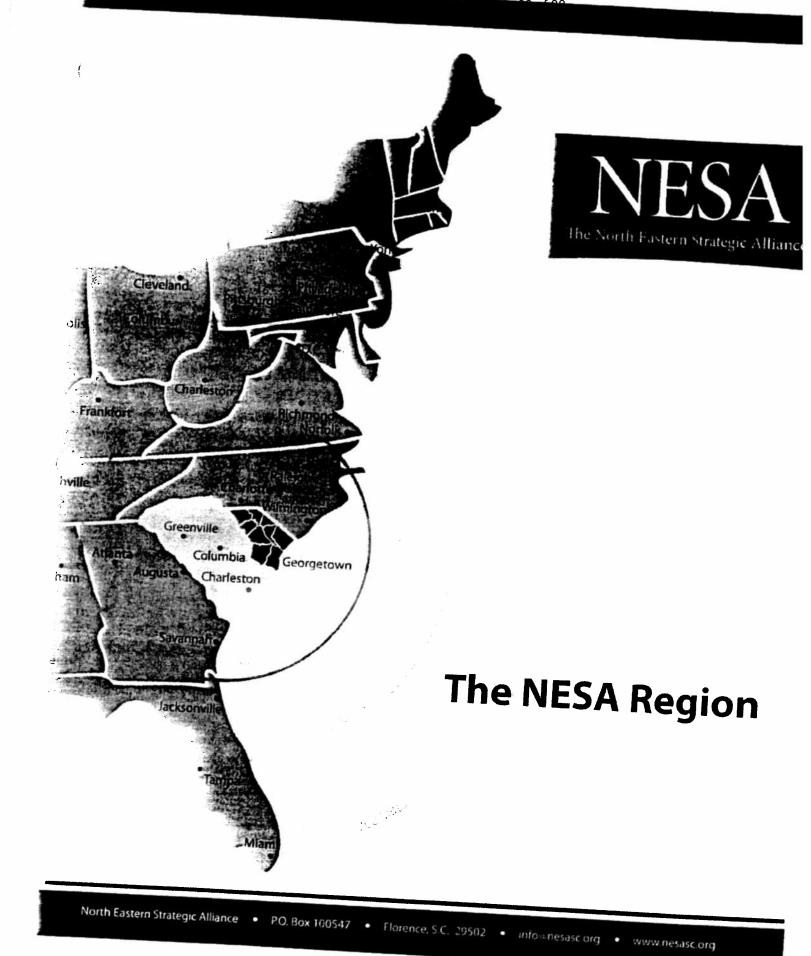
# 2 year or Specialized Colleges

- Florence-Darlington Technical College-Florence
- Horry-Georgetown Technical College- Conway
- Northeastern Technical College- Cheraw
- Williamsburg Technical College- Kingstree
- Limestone College- Florence
- Webster University- Myrtle Beach

# Media

The area is served by four commercial broadcast television stations, WBTW CBS 13, WPDE ABC 15, WMBF NBC 32, and WFXB Fox 43 the first two with twin studios at Florence and Myrtle Beach, as well as an educational television station substation, WHMC-TV, in Conway, South Carolina. Daily newspapers include The Sun News of Myrtle Beach and The Morning News of Florence. The Georgetown Times is published five times per week.

Exhibit No. 21 Senate Comments Received 6-20-2011






Exhibit No. 21 Senate Comments Received 6-20-2011 1



# Why NESA?

pany successful in the NESA Region of the state of our people who have made them and will make your comcompanies made decisions to focate in South Carolina holegislative support, but also because of the strong work ethic cause of our state's business-friendly environment and strong Alliance (NESA) Region of South Carolina as their home. These International Paper have chosen the North Fastern Strategic companies such as Roche, Honda, Hitachi, GE, Sonoro, and quality of the are just a few of the reasons many world-class Our low cost of doing business, excellent location, and high

÷ŧ

NESA is able to turn its rement, and local businesses, ships with community, govern-NESA Region Through partnering economic environment. This is the ture, beautiful scenery and all the benefits of living in a thrivper, communities blossom and the people savor the mh cul-Northeastern South Carolina is a place where businesses pros-



ĺ

# About NESA

frastructure initiatives, regional marketing and research initiatives development within the region through lead generation, major innortheastern South Carolina NESA strives to promote economic nomic development organization representing hine country in the florth Lastern Grategic Athance (Eff( $\Lambda$ ) is a professional eco


service - free of charge - insures that you have access to all of the components needed to jump-start your business including interested in relocation or expanding in the region. Our customized The NESA staff has the resources and expertise to assist companies



- Regional site selection NESA will work with representatives from each of its nine counties to identify the tours allow you to make a fully educated decision before you commit best buildings or sites based on your company's needs. From there, extensive research and guilded site

Infrastructure - NESA will work CSX, the South Carolina Department of Transportation, water and sewer authorities, telecommunications companies, and energy companies to identify locations that have the

 Incentives - NESA will coordinate with its county allies and the South Carolina Department of Commerce to develop competitive incentives packages, making locating in the NESA Region one of



Workforce - Through reconces affered by the Southeastern Institute of has the resources to provide you with a world-class workforce that will ensure your profitability and success in the region for years to come Manufacturing and Technology (SiM1) and ReadySC, the NESA Reguin

Florence, South Carolina, USA 29502 North Eastern Strategic Alliance Post Office Rox 100547 Contact Us 1+ (843) 661-4669



www.nesasc.org inlo@nesasc.org

Exhibit No. 21 Senate Comments Received 6-20-2011 Page 63 of 88

# 1918

1

122Representatives in Congress.

#### SOUTH CAROLINA'S REPRESENTATIVES IN CONGRESS

UNITED STATES SENATE 

## HOUSE OF REPRESENTATIVES

First District-Counties: Berkeley, Charles-ton, Chrondon, Colleton, Dorchester, l'opulation (1910), 197.550. RICHARD SAITH WHALEY.....Charleston J. F. Lanigan, Secretary......Charleston General District-Counting: Aftern Ram. Becond District—Counties: Aiken, Ram-berg, Barnwell, Benufort, Edgelleid, Humpton, Jasper, Saluda. Population, 190,307. 

Federal Court Officials. 123

#### FEDERAL COURT OFFICIALS Eastern District

Sessions of the Court held in Charleston. Columbia, Florence and Alken. Judge-HENRY A. M. SMITH...Charleston U. S. Atty.-Francis H. Weston. Columbia Assi. U. S. Atty.-J. Watles Waring.

Clerk of Court-R. W. Hutson. Charleston U. S. Marshal-Jas. L. Sims... Charleston Clerk-John L. Heidtman...... Charleston

Western District Sessions of Court held: Greenville, first Tuesdays in April and October: Rock Hill, second Tuesdays in March and September: Greenwood, first Tuesdays in February and November: Andersson, fourth Tuesdays in November and May. Judye-Joseph T. JoHNSON.....Greenville Asst. U. S. Atty.-C. G. Wyche...Greenville Asst. U. S. Atty.-C. G. Wyche...Greenville Asst. U. S. Atty.-C. Mavs....Greenville Cik. of Court.-J. Brondus Knight.Greenville Deputy Cik-H. C. Williams.....Greenville Chief Deputy U. S. Marshal-J. C. Payne Greenville

## FEDERAL LAND BANK OF COLUMBIA

FEDERAL LAND BANK OF COLUMBIA
 13th and 14th floors Palmetto National Bank Bidg. Tcl. 127.
 District No. 3. Comprising North Carolina. For discounting paper and issuing Fed-eral reserve notes to member bunks and making loans to farmers and farm loan associations.
 Board of Directors—President, Secretary and Treasurer and: S. C. Warner, T. H. von Engelsen. 1717 Green St. Tel. 2502.
 Secretary—Howard C. Arnold, 1508 Wash-ington St. Tel. 944. Of Greenville, Ga. Treasurer—D. A. Houston, 1320 Laurei St. Tel. 461. Of Monroe, N. C. Aurold, 1508 Wash-ington St. Tel. 944. Of Greenville, Ga.
 Treasurer—D. A. Houston, 1320 Laurei St. Tel. 461. Of Monroe, N. C. Aurold, Usine St. Tel. 2611.
 Asst. Connact—Connor M. Allen, W. B. Marion, H. L. Luttrell, Edward C. Rice, Banks H. McLame.
 Executive (Loan) Committee—President Secretary and Treasurer.

1

Exhibit No. 21 Senate Comments Received 6-20-2011 Page 64 of 88

# 1920

168 Representatives in Congress.

# SOUTH CAROLINA'S REPRESENTATIVES IN CONGRESS

UNITED STATES SENATE

ELLISON DURANT SMITH......Florence Term expires March 3, 1921. Secretary, Wm. H. Smith. NATHANIEL BARRADALE DIAL.....Laurens Term expires March 3, 1925. Secretary, McDavid Horton, of Columbia.

HOUSE OF REPRESENTATIVES

First District-Counties: Berkeley, Charles-ton, Charendon, Colleton, Dorchester, Population (1010), 107,350, RICHARD SMITH WHALEY..... Charleston

J. F. Lanigan, Secretary.....Charleston 

W. F. Blackburg, Secretary.....Columbia Fourth District—Counties: Greenville, Lau-rens, Spartanburg, Union, Population, 223,303 SAMUEL JONES NICHOLLS...Spartanburg

SAMUEL JONES NICHOLLS...Spartanburg John A. Thames, Secretary.....Laurens Fifth District—Counties: Cherokee, Ches-ter, Chesterfield, Fairfield, Kershnw, Lancaster, York, Population, 212,800. WM FRANCIS STEVENSON......Cheraw A. F. Hutchison, Secretary.....Rock Hill Sieth District—Counties: Darlington, Dil-Sisth District-Counties: Darlington. Dil-lon. Florece, Georgetown. Horry, Mintion, Marihoro, Williamsburg, Pop-ulation, 232,980.

W. D. Aiken, Jr., Secretary......Columbia

Federal Court Officials.

# UNITED STATES DEPART-MENTS IN SOUTH CAROLINA

169

# FEDERAL COURTS.

Eastern District

Enstern District Sessions of Court held: Charleston, first Tuesdays in Juoe and December: Columbia, third Tuesday in January and first Tuesday in November: Florence, first Tuesday in March: Alken, first Tuesdays in April and October.

Alaren: Alken, Drat Luesdays in April and October, Judys-HENRT A. M. SMITH....Charleston U. S. Alty.-Francis II, Weston. Columbia Asst. U. S. Alty.-J. Watles Waring... (Durleston

Assa. U. D. Arreston Clerk of Court-Richard W. Hutson. Charleston Charleston

Clerk of Court-Richard W. Hutson... D. S. Marshal-Jas. L. Sims.... Charleston Clerk-C. Louise Hendricks.... Charleston Clerk-C. Louise Hendricks.... Charleston Western District Sessions of Court held: Greenville. first nesdays in April and October: Rock IIII, second Tuesdays in March and September: Greenwood, first Tuesdays in February and November and Mayou Judio-Joseph T. Johnson.... Greenville U. S. Aity.-J. Wm. Thurmond. Greenville Clk. of Court-J. Roadins Kalight. Greenville Clk. of Court-J. Roadins Kalight. Greenville Chief Deputy U. & Marshal-J. C. Phyme Greenville Chief Deputy U. & Marshal-J. C. Payne Greenville Chief Deputy U. S. Marshal-J. C. Payne Courter Section Section Section Section Courter Courter Section Courter Section Courter Section Section Section Section Courter Section Section Section Section Section Courter Section Section Section Section Section Section Courter Section Sec

INTERNAL REVENUE SERVICE

INTERNAL REVENUE SERVICE
2d floor Palmetto Building. Telephone 340.
Collector-D. C. HEYWARD, Columbia, Route No. 4. Tel. 1664.J.
Chief Depuin-W. R. Bradley, 2825 Blossom St. Tel. 282-W.
Chief Field Depuin-U. R. Hammet, 2809 Blossom St. Tel. 1792-J.
Chief Tas Dept.-G. B. Walton, 1418 Marcia St. Tel. 1596-J.
Special Tas Dept.-W. F. Roper, 2332 Park St. Tel. 655.
Cashier-J. W. Bell. 1811 Pickers St. Tel.

Cashier-J. W. Bell, 1811 Pickens St. Tel. 2855-J.

Exhibit No. 21 Senate Comments Received 6-20-2011 Page 65 of 88

# 1924

222

5 - C

County Officers

YORK

l

Representatives in Congress 223

#### SOUTH CAROLINA'S REPRESENTATIVES IN CON-CONGRESS

#### UNITED STATES SENATE

ELLIGON DURANT SMITH (1927) ....Florence Secretary-Ches. E. Jackson......Columbia Assistant Secretary-Ohes. R. Creighton, Spartanburg NATHANIEL BARKEPALE DIAL (1925) Laurens Secretary-P. H. McGowan.....Spartanburg

#### HOUSE OF REPRESENTATIVES First District

#### Second District

## Third District

Counties: Abbeville, Anderson, Greenwood, McCormick, Newberry, Ocones, Pickens. Population 249,721.

Fourth District

Counties: Greenville, Laurens, Spartanburg, Union. Population 255,695. 

## Fifth District

Counties: Cherokee, Chester, Cheste Fairfield, Kershaw, Lancaster, Population, 228,649. Chesterfield, aster, York.

Exhibit No. 21 Senate Comments Receive Page 66 of 88

#### 224 Representatives in Congress

#### Sixth District

#### Seventh District

Counties: Calhoun, Lee, Lexington, Orange-burg, Richland, Sumter. Pop. 266,956. H. P. FULMER Crangeburg Secretary-Mrs. N. S. Jones Norway

# Federal Court Officials

225

# UNITED STATES DEPART-MENTS IN SOUTH CAROLINA

# FEDERAL COURTS.

## Eastern District

Sessions of Court held: Charleston, first Tuesdays in June and December; Columbia third Tuesday in January and first Tuesday in November; Florence, first Tuesday in March; Aiken, first Tuesday in April and October.

Octoper. District Judge-Henry A. M. Smith, Charles-ton. (Retired, but no successor to be ap-pointed-Act Feb. 25, 1019) District Judge-Ernest F. Cochran, Charles-ton. (Additional position under Act Feb. 25, 1019) D. S. (Martin D. F. Marar, Charleston

Asst. U. S. Atty.-L. H. Surney, U. Clerk of Court-Richard W. Hutson Charleston

U. S. Marshal-Sam't J. Leaphart. Charleston Clerk to Dist. Atty.-C. Louise Hendricks, Charleston

#### Western District

Sessions of Court heid: Greenville, first Tuesdays in April and October; Rock Hill, second Tuesdays in March and Spiember: Greenwood, first Tuesdays in February and November; Anderson, fourth Tuesdays in November; and May: Spartanburg on 3d Tuesday in February and 2d Tuesday in December.

December. December. District Judge-HENRY H. WATKINS Anderson U.S. Atty.-Jos. W. Tolbert......Anderson Asit. U. S. Atty.-J. E. Marshall ...Greenville Asit. U. S. Atty.-Temporarily vacant Cike. of Court-Davis C. Durham ...Greenville Deouty Clerks-Mabyn Pearse, Greenville; Lydia Burriss, Greenville; Eleanor E. Mc-Gregor, Greenville; one, temporarily vacant U.S. Marshal-Robert Kirksey.....Greenville Chief Deputy U.S. Marshal-H. A. Cestner, Greenville

Exhibit No. 21 Senate Commonts Received 6-20-2011 Page 67 of 88

I

ł

#### Members of Congress

1925

220

#### MEMBERS OF CONGRESS

#### UNITED STATES SENATE

#### HOUSE OF REPRESENTATIVES

First District: Berkeley, Charleston, Clarendon, Colleton, Dorchester. Population 215,242. 

Second District: Aiken, Allendale, Bamberg, Barnwell, Beaufort, Edgefield, Hampton, Jasper, Saluda. Population 203,418.

Third District: Abbeville, Anderson, Greenwood, McCormick, Newbarry, Ocones, Pickens. Population 249,721.

Fourth District: Greenville, Laurens, Spartan-burg, Union. Population 235,695.

Fifth District: Cherokee, Chester, Chesterfield, Fairfield, Kershaw, Lancaster, York. Popu-lation 228,649.

Sixth District: Darlington, Dillon, Florence, Georgetown, Horry, Marioo, Marlboro, Wil-liamsburg, Population 264,043.

Seventh District: Calhoun, Lee, Lexington, Orangeburg, Richland, Sumter. Population 266,956.

#### Federal Departmente 221

### UNITED STATES DEPART-MENTS IN SOUTH CAROLINA

#### BANK EXAMINERS, NATIONAL

#### FEDERAL COURTS. Eastern District

Eastern District Sessions of Court heid: At Florence, first Tuesday in March; at Aiken, first Tuesday in April; at Charleston, first Tuesday in June. Act of Congress passed January 1925 changes schedule beginning July 1, 1925 as follows: At Charleston, second Monday in October, third Monday in January and fourth Mon-day in May; as Columbia, first Monday in November and third Monday in March; at Florence, first Monday in December and fourth Monday in April; at Aiken, fourth Monday in September and second Monday in February.

District Judge-ERNEST F. COCHEAN, Charleston.

ton. J. S. 4tty.-J. D. E. Meyer......Charleston 1.set. U. S. 4tty.-L. M. Shimel...Charleston Clerk of Court--Rich'd. W. Hutson.Charleston U. S. Marshal-Sam'l J. Leaphart.Charleston Clk. to Atty.-O. Louise Hondricks.Charleston Referees in Bankruptcy.-E. W. Hughes. Charleston; H. N. Edmunds, Columbis; R. J. Kirk, Florence; H. E. Moore, Orangeburg.

#### Western District

Sessions of Court held: Greenville, first Tuesdays in April and October; Rock Hill, second Tuesdays in March and September; Greenwood, first Tuesdays in February and November; Anderson, fourth Tuesdays in November; and May; Spariasburg on 3d Tues-day in February and 2d Tuesday in December.

Exhibit No. 21 Senate Comments Received 6-20-2011 Page 68 of 88

ł

Ł

!

1930

266

ŧ

#### Members of Congress

#### SOUTH CAROLINA'S MEMBERS OF CONGRESS

## UNITED STATES SENATE

ELLISON DURANT SMITH (1909-33) Florance Secretary-Chas. E. Jackson .... Columbia COLE. LIVINGSTON BLEASE (1925-31).

Columbia \_\_\_\_Union Secretary-John D. Long ....

#### HOUSE OF REPRESENTATIVES First District

Counties: Berkeley, Charleston, Clarendon, Colleton, Dorchester. Population 215,242. THOS. S. MCMILLAN (1925-31).....Charleston Sec. Miss Adelalde M. Huguenin....Charleston

#### Second District

Counties: Aiken, Allendale, Bamberg, Barn-well, Beaufort, Edgefield, Hampton, Jasper, Saluda. Population 203,413. BUTLER B. HARE (1925-31) \_\_\_\_\_\_Saluda SecretAry-W. P. Bowers \_\_\_\_\_Hampton

Third District

unties: Abbeville, Anderson, Greenwood, McCormick, Newberry, Oconee, Pickens, Population 249,721. Counties:

## Fourth District

Counties: Greenville, Laurens, Spartanburg, Union. Population 255,695. JOHN J. MCSWAIN (1921-31) \_\_\_\_\_\_ Secretary-Dixon D. Davis ....Greenville

#### Fifth District

ounties: Cherokee, Chester, Chesterfield Fairfield, Kershaw, Lancaster, York. Popu-lation 223,649. Counties:

WM. FRANCIS STEVENSON (1917-81) Cheraw

Secretary-A. E. Hutchison Rock Hill

# Members of Congress

267

#### Sixth District

### Seventh District

Counties: Calhoun, Lee, Lexington, Orange-burg, Richland, Sumter, Population 266,956. HAMPTON P. FULMER (1921-31) Orangeburg

Secretary-Miss Emma Mas Whetstone. Orangeburg

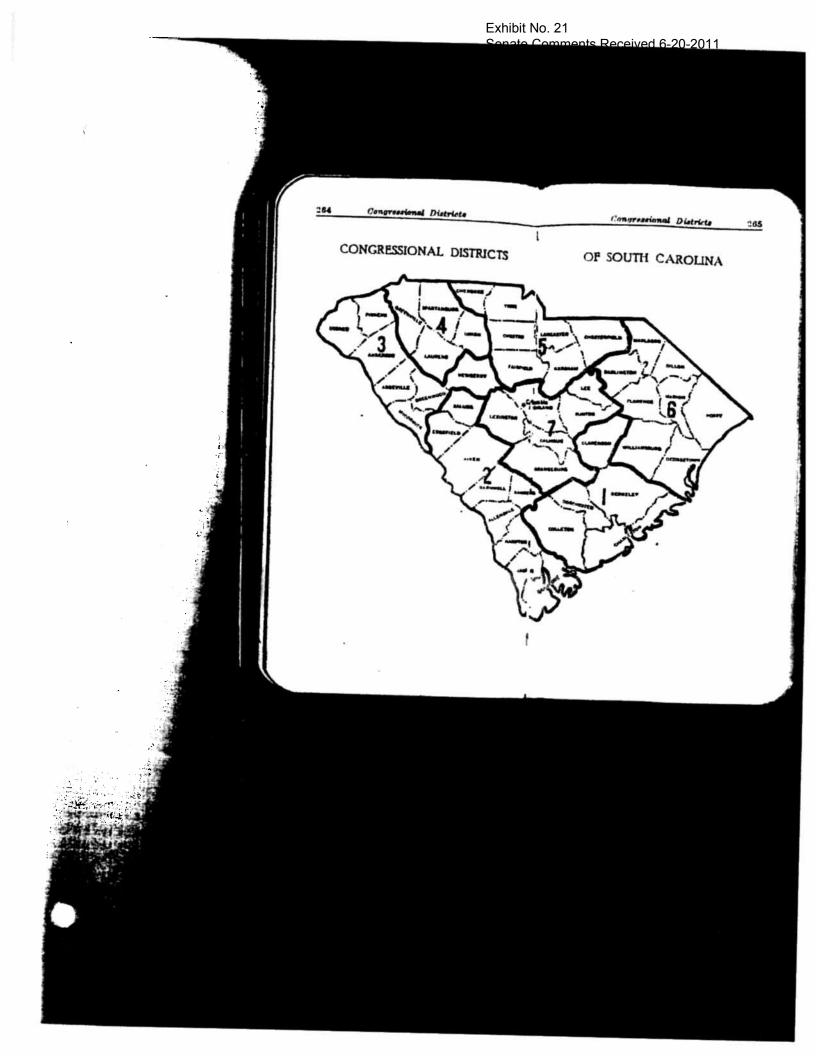

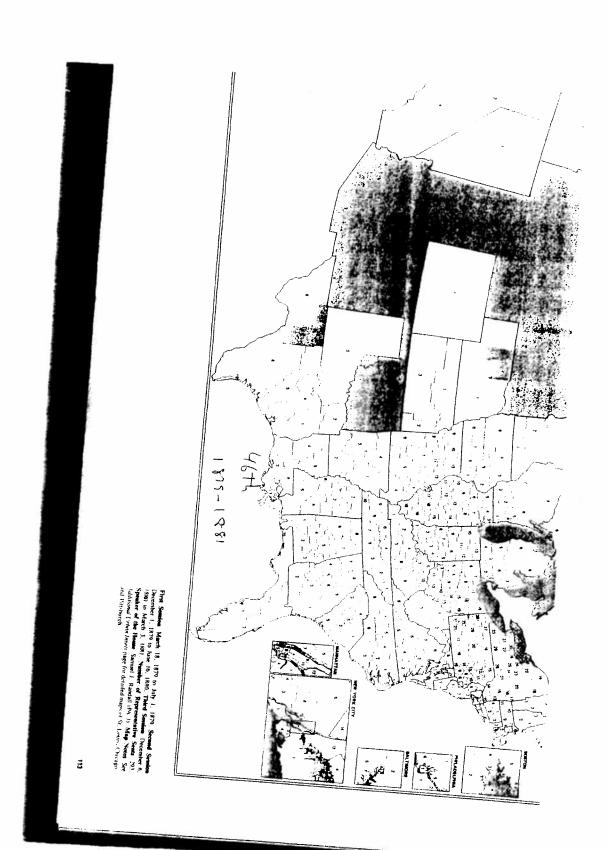


Exhibit No. 21 Senate Comments Received 6-20-2011 Page 70 of 88



ţ

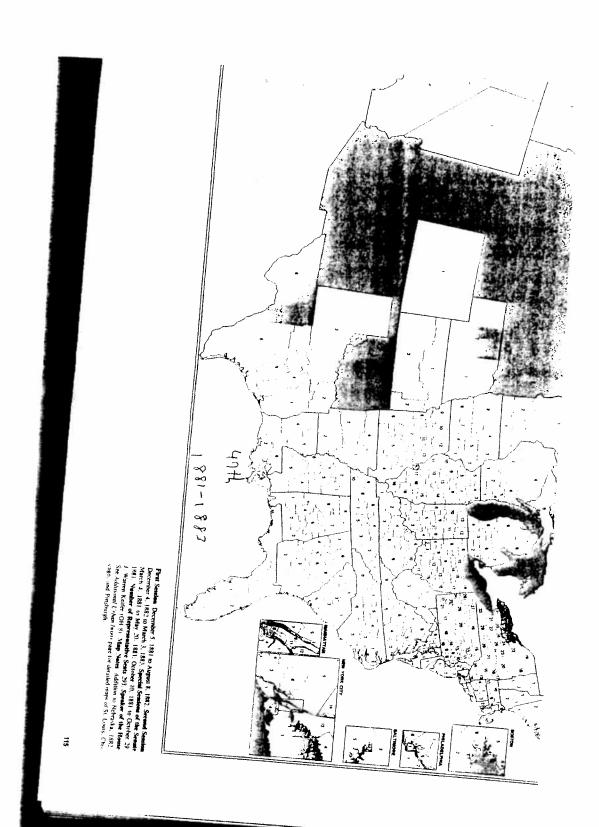
Exhibit No. 21 Senate Comments Received 6-20-2011 Page 71 of 88



ŕ

ţ


Exhibit No. 21 Senate Comments Received 6-20-2011 Page 72 of 88



(

i,

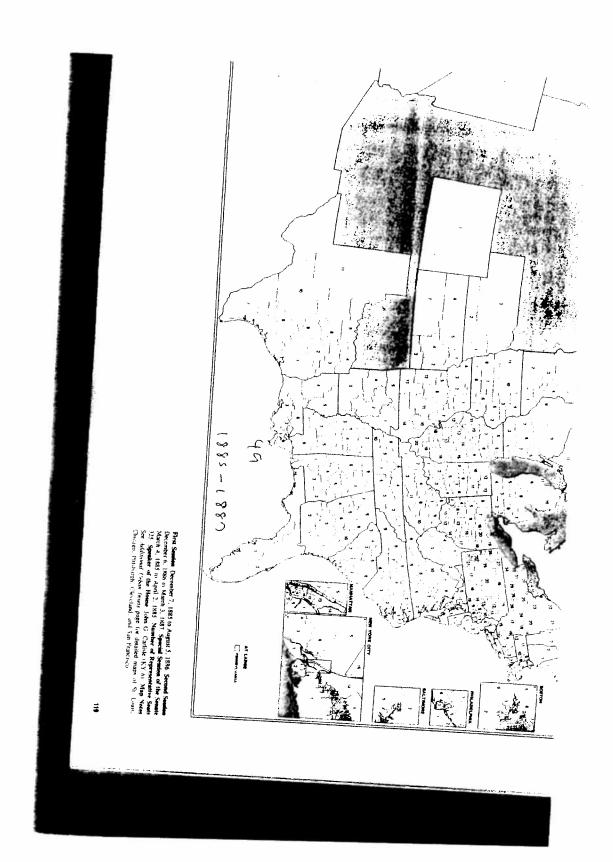
Exhibit No. 21 Senate Comments Received 6-20-2011 Page 73 of 88



ŧ

.

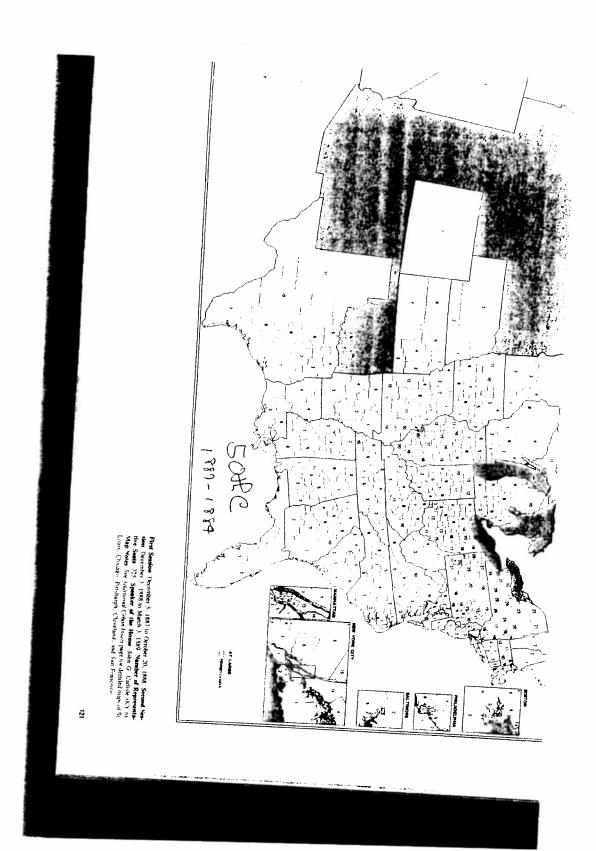
Exhibit No. 21 Senate Comments Received 6-20-2011 Page 74 of 88



ć

ş

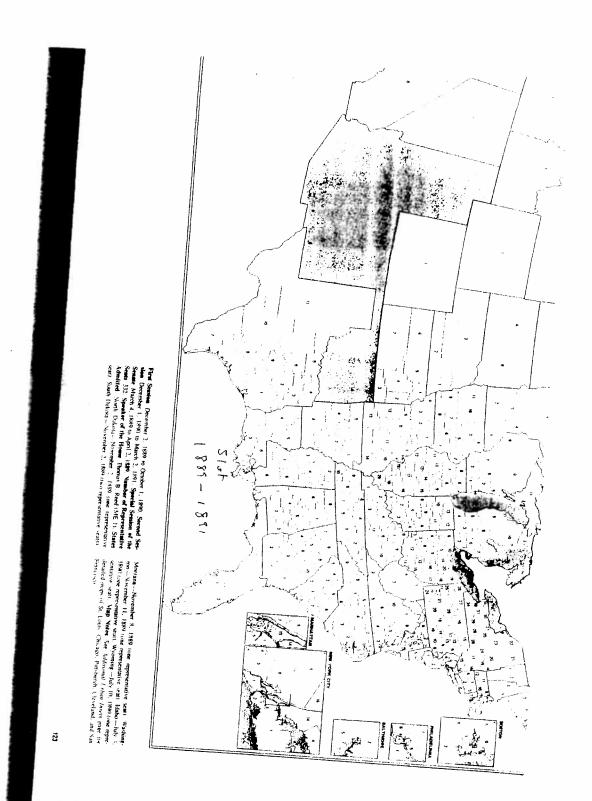
Exhibit No. 21 Senate Comments Received 6-20-2011 Page 75 of 88



f

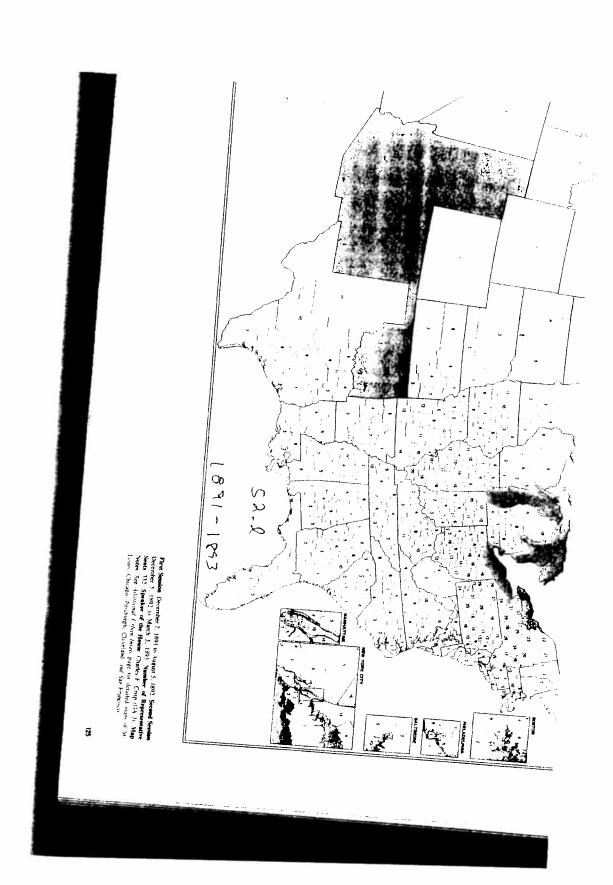
ê

Exhibit No. 21 Senate Comments Received 6-20-2011 Page 76 of 88



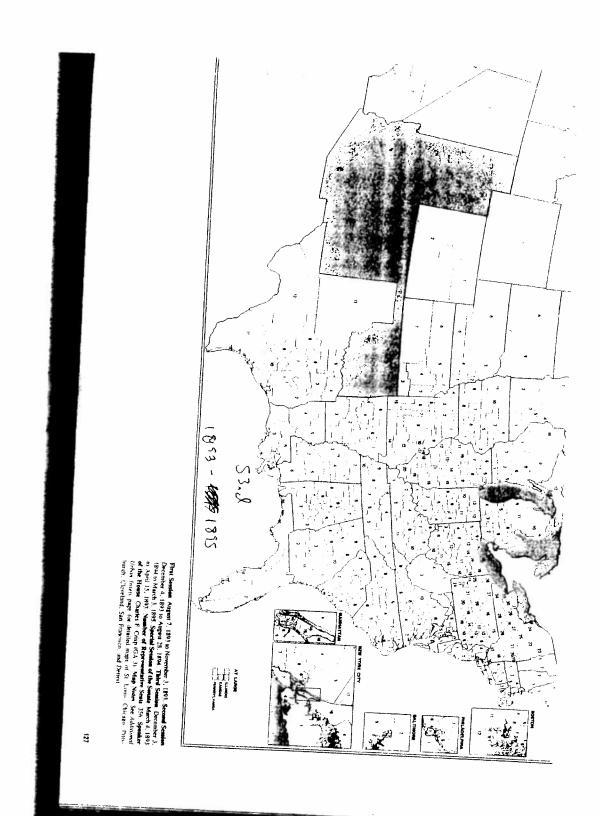
1

Exhibit No. 21 Senate Comments Received 6-20-2011 Page 77 of 88



ŧ

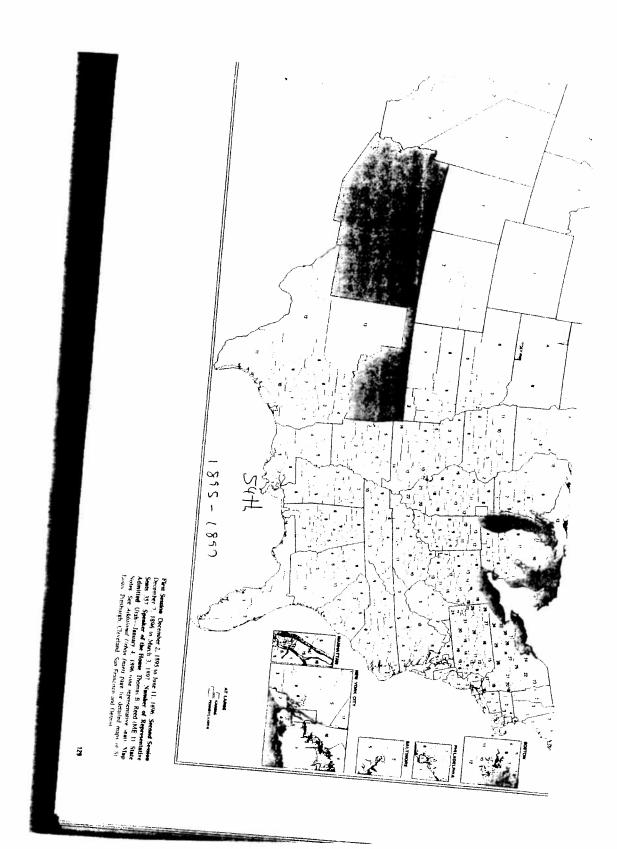
Exhibit No. 21 Senate Comments Received 6-20-2011 Page 78 of 88



1

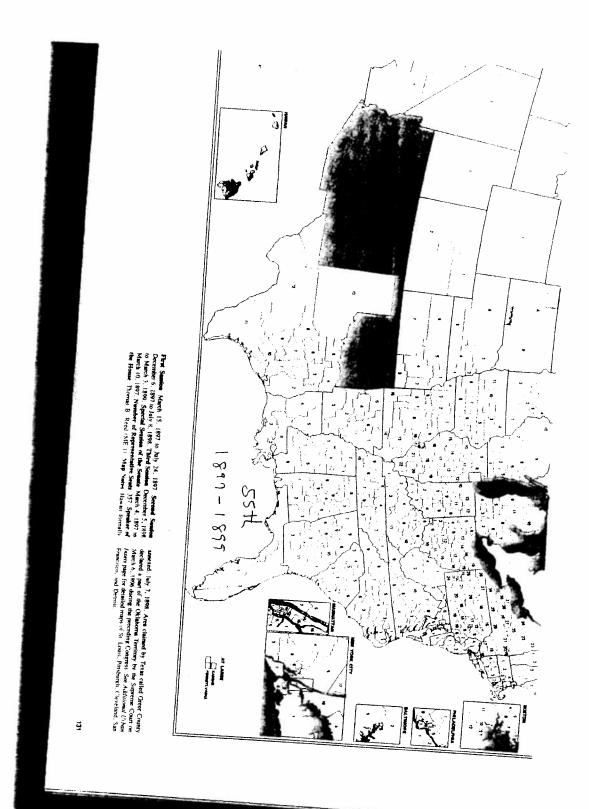
ţ

Exhibit No. 21 Senate Comments Received 6-20-2011 Page 79 of 88



ŧ

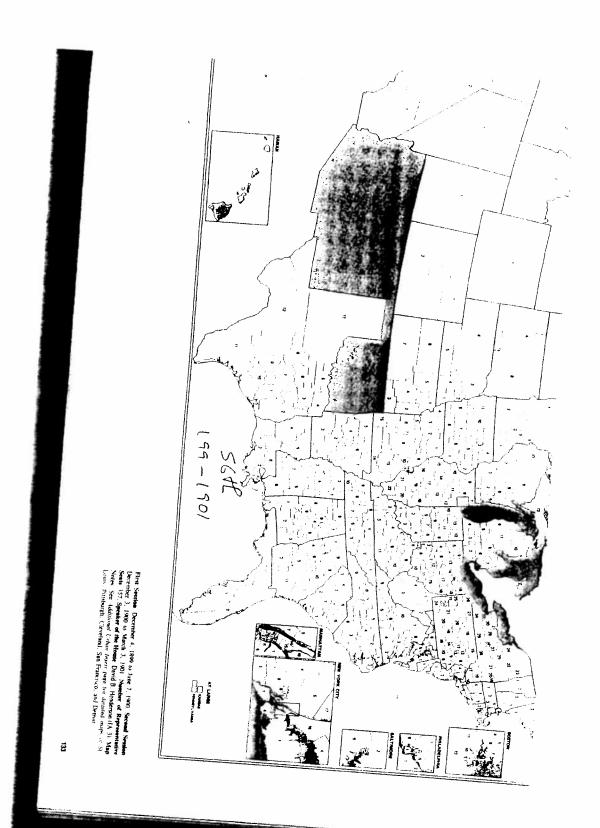
Exhibit No. 21 Senate Comments Received 6-20-2011 Page 80 of 88



ł

ŝ

Exhibit No. 21 Senate Comments Received 6-20-2011 Page 81 of 88

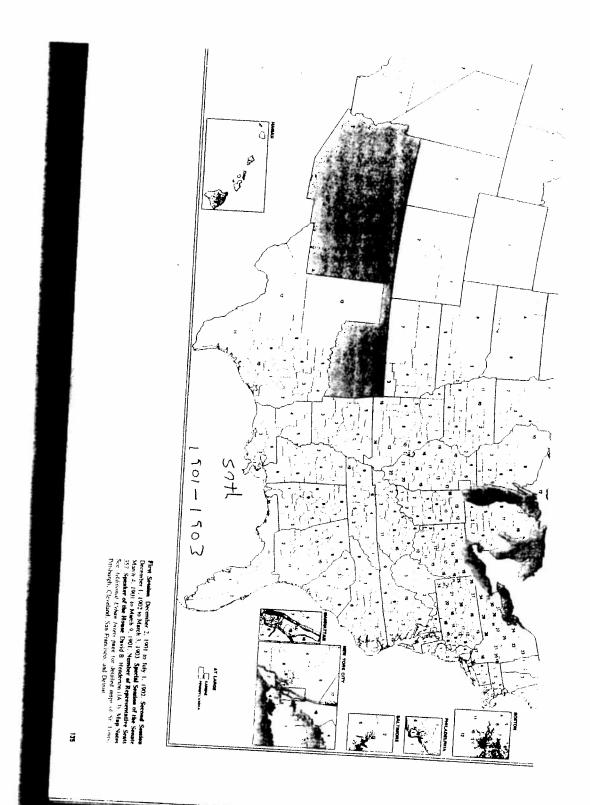


ſ

.

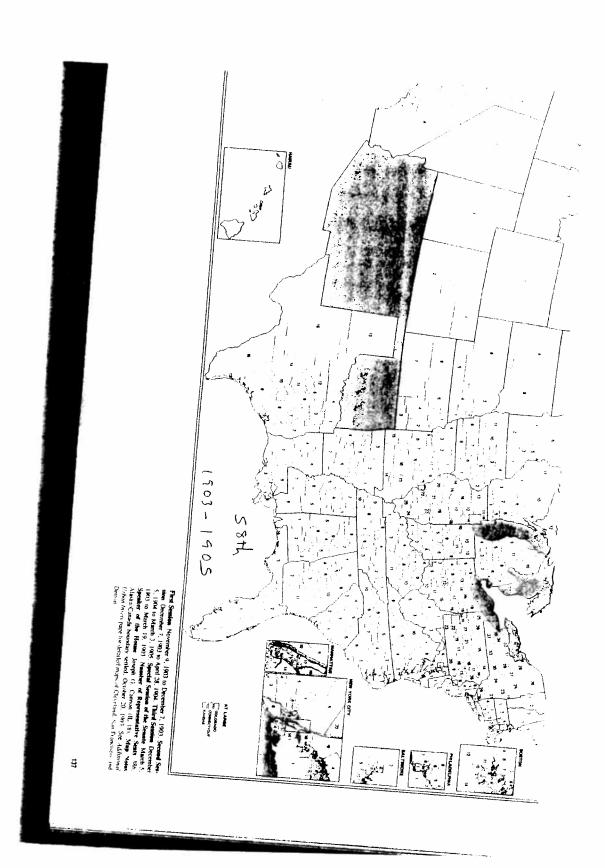
í

Exhibit No. 21 Senate Comments Received 6-20-2011 Page 82 of 88



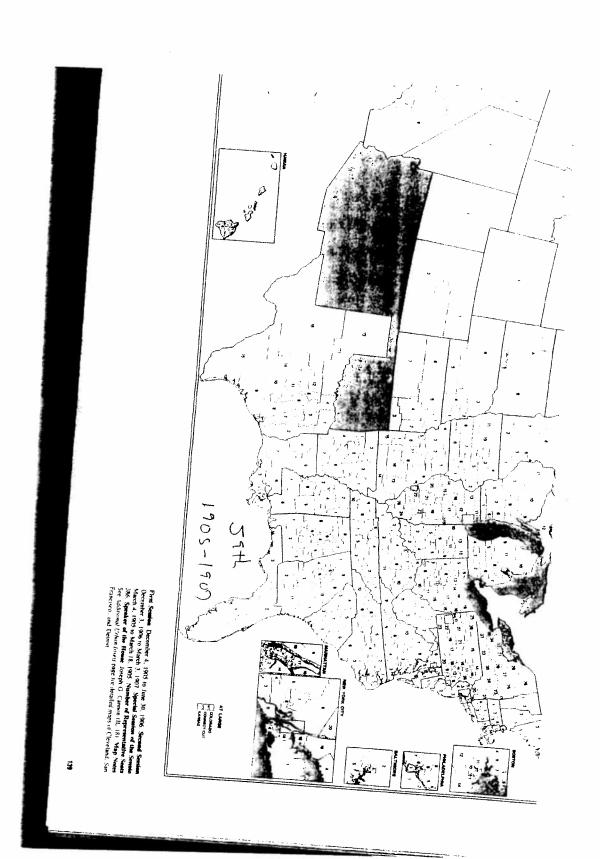
ł

Exhibit No. 21 Senate Comments Received 6-20-2011 Page 83 of 88



ſ

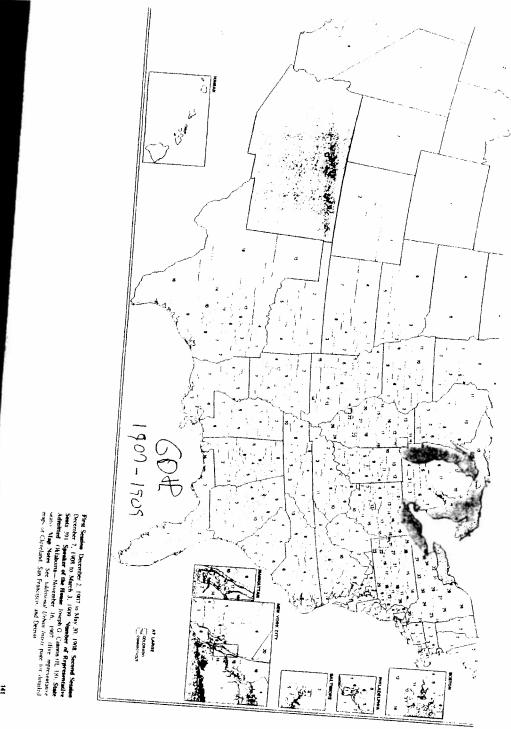
Exhibit No. 21 Senate Comments Received 6-20-2011 Page 84 of 88



ŕ

• •

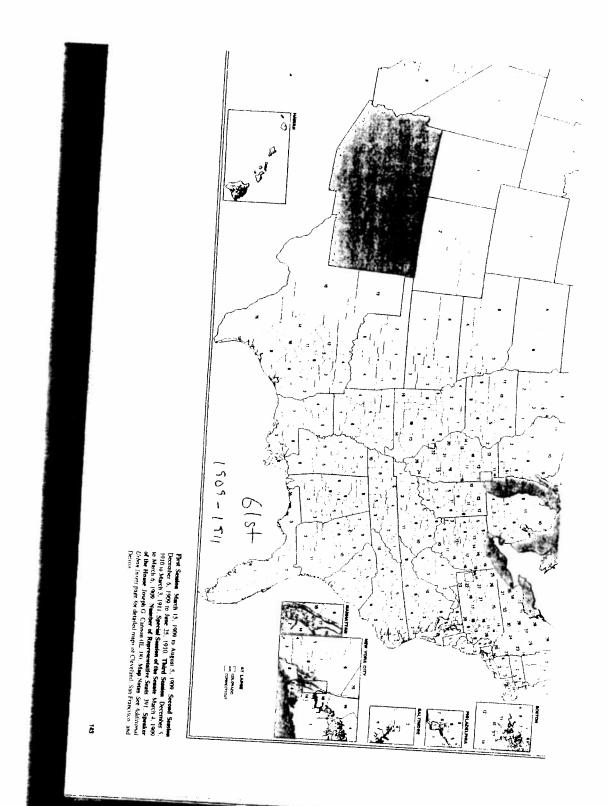
Exhibit No. 21 Senate Comments Received 6-20-2011 Page 85 of 88



ŧ

14

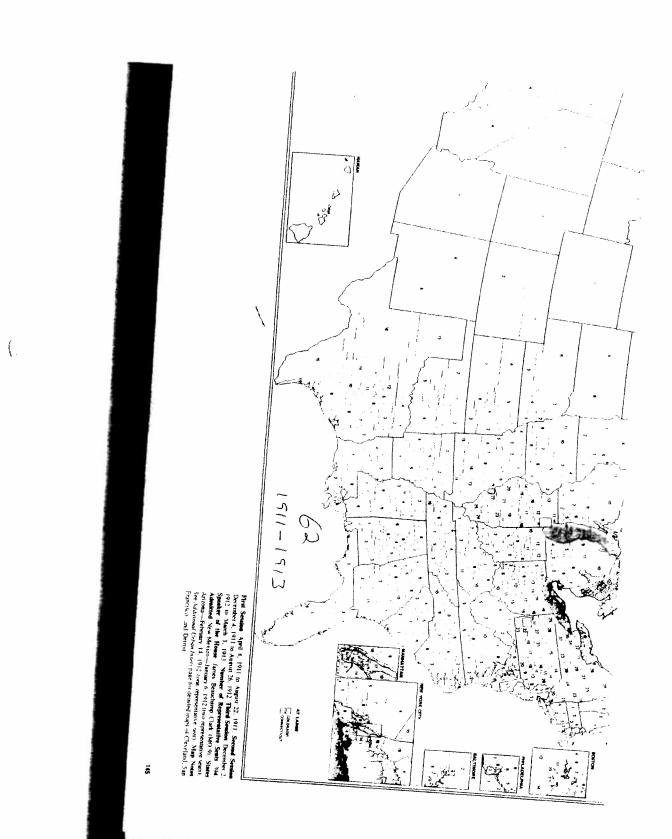
Exhibit No. 21 Senate Comments Received 6-20-2011 Page 86 of 88



l

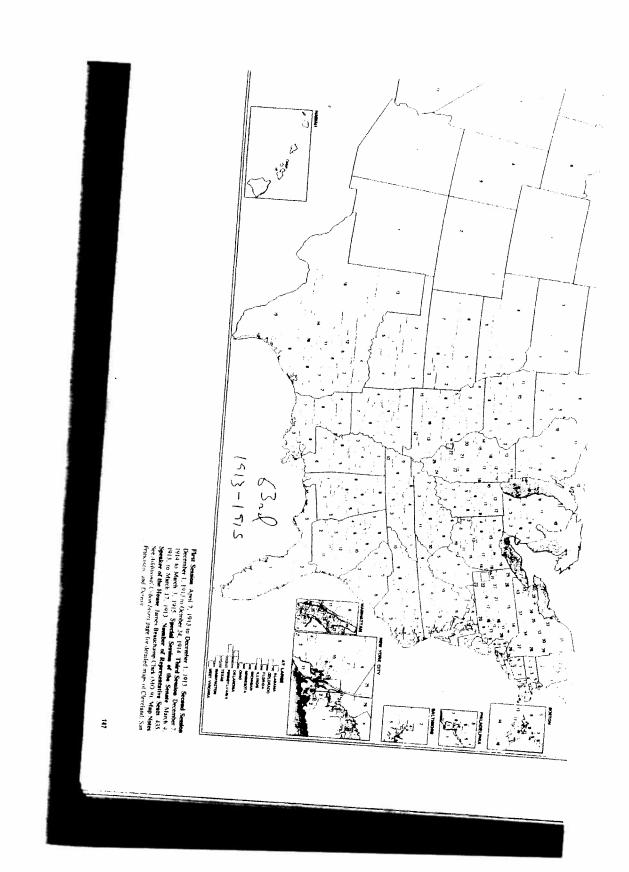
1

Exhibit No. 21 Senate Comments Received 6-20-2011 Page 87 of 88



( ,

Exhibit No. 21 Senate Comments Received 6-20-2011 Page 88 of 88



Ĺ

İ